ECOLE POLYTECHNIQUE CENTRE DE MATHÉMATIQUES APPLIQUÉES UMR CNRS 7641

91128 PALAISEAU CEDEX (FRANCE). Tél: 01 69 33 46 00. Fax: 01 69 33 46 46 http://www.cmap.polytechnique.fr/

Adaptation and migration of a population between patches

Sepideh Mirrahimi

R.I. 748

April 2012

Adaptation and migration of a population between patches

Sepideh Mirrahimi *

April 6, 2012

Abstract

A Hamilton-Jacobi formulation has been established previously for phenotypical structured population models where the solution concentrates as Dirac masses in the limit of small diffusion. Is it possible to extend this approach to spatial models? Are the limiting solutions still in the form of sum of Dirac masses? Does the presence of several habitats lead to polymorphic situations?

We study the stationary solutions of a structured population model, while the population is structured by continuous phenotypical traits and discrete positions in space. Several habitable zones are possible and the growth term varies from one zone to another, for instance because of a change in the temperature. The individuals can migrate from one zone to another with a constant rate. The mathematical modeling of this problem, considering mutations between phenotypical traits and competitive interaction of individuals within each zone via a single resource, leads to a system of coupled parabolic integro-differential equations. We study the asymptotic behavior of the stationary solutions to this model in the limit of small mutations. The limit, which is a sum of Dirac masses, can be described with the help of an effective Hamiltonian. The presence of migration can modify the dominant traits and lead to polymorphic situations. Numerical simulations show that in the time-dependent problem an oscillatory behavior may occur.

Key-Words: Structured populations, phenotypical and spatial structure, Hamilton-Jacobi equation, viscosity solutions, Dirac concentrations, stationary solutionsAMS Class. No: 35B25, 47G20, 49L25, 92D15

1 Introduction

Non-local Lotka-Volterra equations arise in several areas such as adaptive evolution of phenotypical structured populations. These equations have the property that the solutions concentrate generally, in the limit of small diffusion, on several isolated points, corresponding to distinct traits. Can we generalize these models by adding a spatial structure? How do the dominant traits evolve if we introduce a new habitat? To understand the interaction of the ecology and the evolution on the population dynamics, spatial structure of the communities and the adaptation of species to the environmental changes, it is crucial to dispose mathematical models that describe them jointly. We refer to [19] and the references therein for general literature on the subject. In this manuscript we consider a model where several distinct favorable habitable zones are possible. Population dynamics models structured by spatial patches have been studied using both deterministic and probabilistic methods (see for instance [30, 1]). Our model, in the case of two patches, is indeed very close to the one studied in [30]

 $^{^{*}{\}rm CMAP},$ Ecole Polytechnique, CNRS, INRIA. Route de Saclay, 91128 Palaiseau Cedex, France. Email: mirrahimi@cmap.polytechnique.fr.

where the authors use adaptive dynamics theory (adaptive dynamics is a theory, based on dynamical systems and their stability, to study population dynamics [11]). Here we model similar phenomena, by adding a spatial structure to an earlier known integro-differential model describing the darwinian evolution. Integro-differential models have the advantage that the mutations can be considered directly in the model without assuming a separation of time scales of evolution and ecology. The present work provides a general description of the asymptotic stationary solutions, in the general case where two or several patches are possible.

We study the asymptotic behavior of solutions of a system of coupled elliptic integro-differential equations with small diffusion terms. These solutions are the stationary solutions to a parabolic system describing the dynamics of a population density. The individuals are characterized by phenotypical traits, that we denote by $x \in \mathbb{R}^d$. They can move between two or several patches, which are favorable habitable zones, with constant rates (that we denote by ν^1 and ν^2 in the case of two patches). The mathematical modeling is based on the darwinian evolution and takes into account mutations and competition between the traits. There is a large literature for mathematical modeling and analysis on the subject of adaptive evolution, we refer the interested reader to [16, 15, 11, 12, 22, 10]. Here, we represent the birth and death term by a net growth term $R^i(x, I^i)$ that is different in each patch, for instance because of a change in the temperature, and depends on the integral parameter I^i , which corresponds to the the pressure exerted by the whole population within patch i on the resource. To model the mutations, we use Laplace terms with a small rate ε that is introduced to consider only rare mutations. We study the asymptotic behavior of stationary solutions as the mutation rate ε goes to 0. The asymptotic solutions are generally concentrated on one or several Dirac masses. We describe the position and the weight of these Dirac masses using a Hamilton-Jacobi approach.

The time-dependent model, in the case of two patches, is written as

with

$$I_{\varepsilon}^{i} = \int \psi(x) n_{\varepsilon}^{i}(x) dx, \quad \text{for } i = 1, 2.$$
(2)

Such models, without the structure in space, have been derived from stochastic individual based models in the limit of large populations (see [7, 6]). This manuscript follows earlier works on parabolic Lotka-Volterra type equations to study concentration effects in models of phenotypical structured populations, that are based on a Hamilton-Jacobi formulation (see [12, 25, 2, 20]). The novelty of our work is that we add a spatial structure to the model by considering a finite number of favorable habitable zones. We thus have a system instead of a single equation. A Hamilton-Jacobi approach in the case of systems has also been introduced in [5] for an age structured model. See also [4] for a study of stationary solutions of the latter system. The Hamilton-Jacobi approach can also be used in problems other than adaptive evolution to prove concentration phenomena. See for instance [27, 26, 24] where related methods have been used to study the motion of motor proteins.

We are interested in the equilibria of (1) limited to a bounded domain, that are given by solutions

of the following system

$$\begin{cases} -\varepsilon^2 \Delta n_{\varepsilon}^1 = n_{\varepsilon}^1 R^1(x, I_{\varepsilon}^1) + \nu^2 n_{\varepsilon}^2 - \nu^1 n_{\varepsilon}^1 & \text{in } B_L(0), \\ -\varepsilon^2 \Delta n_{\varepsilon}^2 = n_{\varepsilon}^2 R^2(x, I_{\varepsilon}^2) + \nu^1 n_{\varepsilon}^1 - \nu^2 n_{\varepsilon}^2 & \text{in } B_L(0), \\ \nabla n_{\varepsilon}^i \cdot \vec{n} = 0 & \text{in } \partial B_L(0) \text{ and for } i = 1, 2, \end{cases}$$
(3)

where $B_L(p)$ is a ball of radius L with center in p and $\vec{n}(x)$ is the unit normal vector, at the point $x \in \partial B_L(0)$, to the boundary of $B_L(0)$. The Neumann boundary condition is a way to express that mutants cannot be born in $\mathbb{R}^d \setminus B_L(0)$.

To formulate our results we introduce the assumptions we will be using throughout the paper. We assume that, there exist positive constants a_m and a_M such that

$$a_m \le \psi(x) \le a_M, \quad \|\psi(x)\|_{W^{2,\infty}} \le A \quad \text{and} \quad \nabla \psi \cdot \vec{n} = 0 \text{ in } \partial B_L(0).$$
 (4)

Moreover there exist positive constants I_m , I_M , δ and C such that, for all $x \in B_L(0)$ and i, j = 1, 2, 3

$$\delta \leq \min\left(R^{i}(x, \frac{\nu^{j}}{\nu^{i}}I_{m}), R^{i}(x, I_{m})\right), \quad \max\left(R^{i}(x, \frac{\nu^{j}}{\nu^{i}}I_{M}), R^{i}(x, I_{M})\right) \leq -\delta, \quad -C \leq \frac{\partial R^{i}}{\partial I}(x, I) \leq -\frac{1}{C}.$$

$$(5)$$

$$(5)$$

$$(5)$$

$$(6)$$

We use the Hopf-Cole transformation

$$n_{\varepsilon}^{i} = \exp(\frac{u_{\varepsilon}^{i}}{\varepsilon}), \quad \text{for } i = 1, 2,$$
(7)

and replace the latter in the system satisfied by n^i_ε to obtain

$$\begin{cases} -\varepsilon \Delta u_{\varepsilon}^{1} = |\nabla u_{\varepsilon}^{1}|^{2} + R^{1}(x, I_{\varepsilon}^{1}) + \nu^{2} \exp(\frac{u_{\varepsilon}^{2} - u_{\varepsilon}^{1}}{\varepsilon}) - \nu^{1}, & \text{in } B_{L}(0), \\ -\varepsilon \Delta u_{\varepsilon}^{2} = |\nabla u_{\varepsilon}^{2}|^{2} + R^{2}(x, I_{\varepsilon}^{2}) + \nu^{1} \exp(\frac{u_{\varepsilon}^{1} - u_{\varepsilon}^{2}}{\varepsilon}) - \nu^{2} & \text{in } B_{L}(0), \\ \nabla u_{\varepsilon}^{i} \cdot \vec{n} = 0 & \text{in } \partial B_{L}(0) \text{ and for } i = 1, 2. \end{cases}$$

$$(8)$$

We prove the following

Theorem 1.1 Assume (4) and (5). Then, after extraction of a subsequence, both sequences $(u_{\varepsilon}^1)_{\varepsilon}$ and $(u_{\varepsilon}^2)_{\varepsilon}$ converge to a continuous function $u \in C(B_L(0))$ that is a viscosity solution to the following equation

$$\begin{cases} -|\nabla u|^2 = H(x, I^1, I^2), & \text{ in } B_L(0), \\ \max_{x \in B_L(0)} u(x) = 0, \end{cases}$$
(9)

with $H(x, I^1, I^2)$ the largest eigenvalue of the matrix

$$\mathcal{A} = \begin{pmatrix} R^{1}(x, I^{1}) - \nu^{1} & \nu^{2} \\ \nu^{1} & R^{2}(x, I^{2}) - \nu^{2} \end{pmatrix}.$$
 (10)

The function H is indeed an effective Hamiltonian that contains information from the two patches and helps us in Theorem 1.2 to describe the support of the weak limits of $(n_{\varepsilon}^1, n_{\varepsilon}^2)$ as $\varepsilon \to 0$. We can interpret $H(x, I^1, I^2)$ as the fitness of the system in the limit of $\varepsilon \to 0$ (see [23] for the definition of fitness).

The difficulty here is to find appropriate regularity estimates on u_{ε}^{i} , that we obtain using the Harnack inequality [3] and the Bernstein method [9]. To prove convergence to the Hamilton-Jacobi equation, we are inspired from the method of perturbed test functions in homogenization [14].

The above information on the limit of u_{ε}^{i} allows us to describe the limit of the densities n_{ε}^{i} as ε vanishes. We have

Theorem 1.2 Assume (4), (5) and (6). Consider a subsequence $(u_{\varepsilon}^1, u_{\varepsilon}^2, I_{\varepsilon}^1, I_{\varepsilon}^2)_{\varepsilon}$ that converges to a solution (u, I^1, I^2) of (9). Let n^i , for i = 1, 2, be a weak limit of n_{ε}^i along this subsequence. We have

$$\operatorname{supp} n^{i} \subset \Omega \cap \Gamma, \quad for \ i = 1, 2, \tag{11}$$

with

$$\Omega = \{ x \in B_L(0) \, | \, u(x) = 0 \}, \qquad \Gamma = \{ x \in B_L(0) \, | \, H(x, I^1, I^2) = \max_{x \in B_L(0)} H(x, I^1, I^2) = 0 \}.$$
(12)

Moreover, we have

$$\left(R^{1}(x) - \nu^{1}\right)n^{1}(x) + \nu^{2}n^{2}(x) = 0, \quad \left(R^{2}(x) - \nu^{2}\right)n^{2}(x) + \nu^{1}n^{1}(x) = 0, \quad in \ B_{L}(0)$$
(13)

in the sense of distributions. The above condition is coupled by

$$\int_{B_L(0)} \psi(x) n^i(x) = I^i.$$
 (14)

Theorem 1.2 provides us with a set of algebraic constraints on the limit, which allow us to describe the latter. In particular, if the support of n^i , for i = 1, 2, is a set of distinct points: supp $n^i \subset \{x_1, x_2, \dots, x_k\}$, (13) implies that

$$n^{i} = \sum_{j=1}^{k} \rho_{j}^{i} \delta(x - x_{j}), \quad \text{for } i = 1, 2,$$
 (15)

with

$$\rho_j^2 = \rho_j^1 \left(\frac{\nu^1 - R^1(x_j, I^1)}{\nu^2} \right) = \rho_j^1 \left(\frac{\nu^1}{\nu^2 - R^2(x_j, I^2)} \right).$$
(16)

Furthermore, the weights $(\rho_1^i,\cdots,\rho_k^i)$ satisfy the normalization condition

$$\sum_{j=1}^{k} \psi(x_j) \rho_j^i = I^i, \qquad \text{for } i = 1, 2.$$
(17)

Condition (16) means that the vector $\begin{pmatrix} \rho_j^1 \\ \rho_j^2 \end{pmatrix}$ is the eigenvector corresponding to the largest eigenvalue of the matrix \mathcal{A} at the point x_j , which is 0. Thereby (16) implies once again that $\operatorname{supp} n^i \subset \Gamma$.

We point out that since n^i , for i = 1, 2, is such that the fitness H vanishes on the support of n^i and is negative outside the support, we can interpret n^i as evolutionary stable distribution of the model. In adaptive dynamics, evolutionary stable distribution (ESD) corresponds to a distribution that remains stable after introduction of small mutants (see [21, 13, 17] for a more detailed definition). See also [10, 28] for related works on stability and convergence to ESD for trait-structured integro-differential models.

The set of assumptions in Theorem 1.2 allows us to describe the asymptotics of the stationary solutions, in the limit of rare or small mutations. In Section 5 we provide some examples where based on this information we can describe the asymptotics. In particular, we notice that the introduction of a new environment can lead to dimorphic situations. We refer to [8] for a related work using the Hamilton-Jacobi approach, where polymorphic situations can also appear in a model with multiple resources.

The paper is organized as follows. In Section 2 we prove some bounds on I_{ε} and some regularity properties on u_{ε} that allow us to pass to the limit as $\varepsilon \to 0$ and derive the Hamilton-Jacobi equation with constraint. Theorem (1.1) is proved in Section 3. Using the results obtained on the asymptotic behavior of $(u_{\varepsilon}^i)_{\varepsilon}$ we prove Theorem 1.2 in Section 4. In Section 5 we provide some examples where the information given by Theorem 1.1 and Theorem 1.2 allows us to describe the limit. The asymptotic behavior of the stationary solutions in a more general framework, where more that two habitable zones are considered, is given in Section 6. Finally in Section 7 we present some numerical simulations for the time-dependent problem and compare them with the behavior of stationary solutions.

2 Regularity results

Lemma 2.1 Under assumptions (4) and (5) we have, for $\varepsilon \leq \varepsilon_0$ chosen small enough,

$$I_m \le I_{\varepsilon}^i \le I_M, \qquad for \ i = 1, 2.$$
 (18)

In particular, along subsequences, $(I_{\varepsilon}^1, I_{\varepsilon}^2)_{\varepsilon}$ converges to (I^1, I^2) , with $I_m \leq I^1, I^2 \leq I_M$.

Proof. We prove the result by contradiction. We suppose that $I_{\varepsilon}^1 > I_M$ (the case with $I_{\varepsilon}^2 > I_M$, and the inequalities from below can be treated following similar arguments). We multiply the first equation in (3) by $\psi(x)$, integrate, and use (4) to obtain

$$-\varepsilon^2 \frac{A}{a_m} I_{\varepsilon}^1 \le \int \psi(x) n_{\varepsilon}^1(x) R^1(x, I_{\varepsilon}^1) dx + \nu^2 I_{\varepsilon}^2 - \nu^1 I_{\varepsilon}^1.$$

Using now (5) and the fact that $I_{\varepsilon}^1 > I_M$ we deduce that, for $\varepsilon \leq \varepsilon_0$ small enough,

$$0 \le \left(\delta - \varepsilon^2 \frac{A}{a_m}\right) I_{\varepsilon}^1 \le \nu^2 I_{\varepsilon}^2 - \nu^1 I_{\varepsilon}^1,$$

and thus

$$\frac{\nu^1}{\nu^2} I_M \le I_{\varepsilon}^2$$

Now we multiply the equations in (3) by $\psi(x)$, integrate and add them and use (4) to obtain

$$-\varepsilon^2 \frac{A}{a_m} (I_{\varepsilon}^1 + I_{\varepsilon}^2) \le \int \psi(x) n_{\varepsilon}^1(x) R^1(x, I_{\varepsilon}^1) dx + \int \psi(x) n_{\varepsilon}^2(x) R^2(x, I_{\varepsilon}^2) dx.$$

From (5) and the above bounds on I_{ε}^1 and I_{ε}^2 it follows that

$$-\varepsilon^2 \frac{A}{a_m} (I_{\varepsilon}^1 + I_{\varepsilon}^2) \le -\delta (I_{\varepsilon}^1 + I_{\varepsilon}^2),$$

which is not possible if ε is small enough. We conclude that $I_{\varepsilon}^1 \leq I_M$.

Theorem 2.2 Assume (4) and (5). Then

(i) there exists a positive constant D, such that for all $\varepsilon > 0$,

$$|u_{\varepsilon}^{i}(x) - u_{\varepsilon}^{j}(y)| \le D\varepsilon, \quad \text{for all } x, y \in B_{L}(0), \ |x - y| \le \varepsilon \text{ and } i, j \in \{1, 2\}.$$

$$(19)$$

(ii) For i = 1, 2 and all $\varepsilon \leq 1$, the family $(u_{\varepsilon})_{\varepsilon}$ is uniformly Lipschitz and uniformly bounded from below.

(iii) For all a > 0, there exists $\varepsilon_1 = \varepsilon_1(a)$ such that for all $\varepsilon \leq \varepsilon_1$,

$$u_{\varepsilon}^{i}(x) \leq a, \quad \text{for } x \in B_{L}(0) \text{ and } i = 1, 2.$$
 (20)

Proof. (i) We define

$$\widetilde{n}^{i}_{\varepsilon}(y) = n^{i}_{\varepsilon}(\varepsilon y), \quad \text{for } i = 1, 2.$$

From (3) we have

$$\begin{cases} -\Delta \widetilde{n}_{\varepsilon}^{1} = \widetilde{n}_{\varepsilon}^{1} R^{1}(\varepsilon x, I_{\varepsilon}^{1}) + \nu^{2} \widetilde{n}_{\varepsilon}^{2} - \nu^{1} \widetilde{n}_{\varepsilon}^{1} & \text{in } B_{\frac{L}{\varepsilon}}(0), \\ -\Delta \widetilde{n}_{\varepsilon}^{2} = \widetilde{n}_{\varepsilon}^{2} R^{2}(\varepsilon x, I_{\varepsilon}^{2}) + \nu^{1} \widetilde{n}_{\varepsilon}^{1} - \nu^{2} \widetilde{n}_{\varepsilon}^{2} & \text{in } B_{\frac{L}{\varepsilon}}(0), \end{cases}$$
(21)

Moreover, from (5) and (18) we have

 $\delta - C(I_M - I_m) \le R(\varepsilon x, I_{\varepsilon}) \le -\delta + C(I_M - I_m).$

Therefore the coefficients of the linear elliptic system (21) are bounded uniformly in ε . It follows from the classical Harnack inequality [3] that there exists a constant $D = D(C, I_m, I_M, \delta, \nu^1, \nu^2)$ such that for all $y_0 \in B_{\frac{L}{\varepsilon}}(0)$ such that $B_1(y_0) \subset B_{\frac{L}{\varepsilon}}(0)$ and for i, j = 1, 2,

$$\sup_{z \in B_1(y_0)} \widetilde{n}^i_{\varepsilon}(z) \le D \inf_{z \in B_1(y_0)} \widetilde{n}^j_{\varepsilon}(z).$$

Rewriting the latter in terms of n_{ε}^1 and n_{ε}^2 and replacing (y_0, z) by $(\frac{x}{\varepsilon}, \frac{z'}{\varepsilon})$ we obtain

$$\sup_{z'\in B_{\varepsilon}(x)} n_{\varepsilon}^{i}(z') \leq D \inf_{z'\in B_{\varepsilon}(y_{0})} n_{\varepsilon}^{j}(z'),$$

and thus from (7) we deduce (19).

(ii) To prove the Lipschitz bounds, we use the Bernstein method (see [9]). We assume that

$$\max_{x \in B_L(0)} (|\nabla u_{\varepsilon}^1(x)|, |\nabla u_{\varepsilon}^2(x)|) = |\nabla u_{\varepsilon}^1(x_{\varepsilon})|,$$
(22)

that is the maximum is achieved at a point $x_{\varepsilon} \in B_L(0)$ and for i = 1 (the case where the maximum is achieved for i = 2 can be treated by similar arguments). From the Neumann boundary condition in (8) we know that x_{ε} is an interior point of $B_L(0)$. We define $p = |\nabla u_{\varepsilon}^1|^2$ and notice that

$$\Delta p = 2\text{Tr } (\text{Hess } u_{\varepsilon}^{1})^{2} + 2\nabla(\Delta u_{\varepsilon}^{1}) \cdot \nabla u_{\varepsilon}^{1}$$

We now differentiate the first equation in (8) with respect to x and multiply it by $\nabla u_{\varepsilon}^{1}$ to obtain

$$-\varepsilon \nabla (\Delta u_{\varepsilon}^{1}) \cdot \nabla u_{\varepsilon}^{1} = \nabla p \cdot \nabla u_{\varepsilon}^{1} + \nabla R^{1} \cdot \nabla u_{\varepsilon}^{1} + \nu^{2} \left(\frac{\nabla u_{\varepsilon}^{2} - \nabla u_{\varepsilon}^{1}}{\varepsilon} \right) \cdot \nabla u_{\varepsilon}^{1} \exp(\frac{u_{\varepsilon}^{2} - u_{\varepsilon}^{1}}{\varepsilon}).$$

From (22) we have

$$\left(\nabla u_{\varepsilon}^{2}(x_{\varepsilon}) - \nabla u_{\varepsilon}^{1}(x_{\varepsilon})\right) \cdot \nabla u_{\varepsilon}^{1}(x_{\varepsilon}) \leq 0,$$

and thus

$$-\frac{\varepsilon}{2}\Delta p(x_{\varepsilon}) + \varepsilon \operatorname{Tr} (\operatorname{Hess} u_{\varepsilon}^{1}(x_{\varepsilon}))^{2} \leq \nabla p(x_{\varepsilon}) \cdot \nabla u_{\varepsilon}^{1}(x_{\varepsilon}) + \nabla R^{1}(x_{\varepsilon}) \cdot \nabla u_{\varepsilon}^{1}(x_{\varepsilon}).$$

Moreover from (22) we have $\nabla p(x_{\varepsilon}) = 0$ and $\Delta p \leq 0$. It follows that

$$\varepsilon \left(\Delta u_{\varepsilon}^{1}(x_{\varepsilon})\right)^{2} \leq \varepsilon d \operatorname{Tr} (\operatorname{Hess} u_{\varepsilon}^{1}(x_{\varepsilon}))^{2} \leq d \nabla R^{1}(x_{\varepsilon}) \cdot \nabla u_{\varepsilon}^{1}(x_{\varepsilon}).$$

Using again (8) we obtain

$$\left(|\nabla u_{\varepsilon}^{1}|^{2} + R^{1}(x, I_{\varepsilon}^{1}) + \nu^{2} \exp\left(\frac{u_{\varepsilon}^{2} - u_{\varepsilon}^{1}}{\varepsilon}\right) - \nu^{1}\right)^{2} \leq \varepsilon d \,\nabla R^{1}(x_{\varepsilon}) \cdot \nabla u_{\varepsilon}^{1}(x_{\varepsilon}).$$

From (5) and (18) we have that $(R^1(x, I_{\varepsilon}^1))_{\varepsilon}$ is uniformly bounded. We conclude that $(u_{\varepsilon}^1)_{\varepsilon}$ is uniformly Lipschitz for $0 < \varepsilon \leq 1$.

To prove uniform bounds from below, we notice from (4) and (18) that, for i = 1, 2, there exists a point $\overline{x}_i \in B_L(0)$ such that

$$\varepsilon \ln \left(\frac{I_m}{a_M |B_L(0)|} \right) \le u_{\varepsilon}^i(\overline{x}_i).$$

From the latter and the Lipschitz bounds we obtain that

$$-2LC_1 + \varepsilon \ln\left(\frac{I_m}{a_M |B_L(0)|}\right) \le u_{\varepsilon}^i, \quad \text{in } B_L(0) \text{ and for } i = 1, 2.$$

It follows that the families $(u_{\varepsilon}^i)_{\varepsilon}$ are bounded from below for $\varepsilon \leq 1$ and i = 1, 2.

(iii) We prove (20) for i = 1 by contradiction. The proof for i = 2 follows the same arguments. We assume that there exists a sequence (ε_k, x_k) such that $\varepsilon_k \to 0$ as $k \to \infty$, $x_k \in B_L(0)$ and $u^1_{\varepsilon_k}(x_k) > a$. Using the uniform Lipschitz bounds obtained in (ii) we have

$$n_{\varepsilon_k}^1(x) > \exp\left(\frac{a}{2\varepsilon_k}\right), \quad \text{in } [x_k - \frac{a}{2C_1}, x_k + \frac{a}{2C_1}] \cap B_L(0).$$

This is in contradiction with the bound from above in (18), for ε_k small enough. Therefore (20) holds.

3 Convergence to the Hamilton-Jacobi equation

In this section we prove Theorem 1.1.

Proof. Convergence to the Hamilton-Jacobi equation: From (ii) and (iii) in Theorem 2.2 we have that for i = 1, 2, the families $(u_{\varepsilon}^i)_{\varepsilon}$ are uniformly bounded and Lipschitz. Therefore, from the

Arzela-Ascoli Theorem we obtain that, along subsequences, $(u_{\varepsilon}^1)_{\varepsilon}$ and $(u_{\varepsilon}^2)_{\varepsilon}$ converge locally uniformly to some continuous functions $u^i \in C(B_L(0); \mathbb{R})$, with i = 1, 2. Moreover, from (i) in Theorem 2.2 we deduce that $u^1 = u^2$. Here we consider a subsequence of $(I_{\varepsilon}^1, I_{\varepsilon}^2, u_{\varepsilon}^1, u_{\varepsilon}^2)_{\varepsilon}$ that converges to (I^1, I^2, u, u) .

Let $H(x, I_{\varepsilon}^1, I_{\varepsilon}^2)$, be the largest eigenvalue f the matrix

$$\mathcal{A}_{\varepsilon} = \left(\begin{array}{cc} R^1(x, I_{\varepsilon}^1) - \nu^1 & \nu^2 \\ \nu^1 & R^2(x, I_{\varepsilon}^2) - \nu^2 \end{array}\right),$$

and $\begin{pmatrix} \chi_{\varepsilon}^{1}(x) \\ \chi_{\varepsilon}^{2}(x) \end{pmatrix}$ be the corresponding eigenvector. Since the non-diagonal terms in $\mathcal{A}_{\varepsilon}$ are strictly positive, using the Perron-Frobinius Theorem, we know that such eigenvalue exist and that χ^1_{ε} and χ^2_{ε} are strictly positive. We write

$$\phi_{\varepsilon}^{i}(x) = \ln \chi_{\varepsilon}^{i}(x), \quad \text{for } i = 1, 2.$$

We prove that u(x) is a viscosity solution of

$$-|\nabla u|^2 = H(x, I^1, I^2),$$
 in $B_L(0)$.

To this aim, suppose that $u - \varphi$ has a maximum in $x \in B_L(0)$. Then, we consider a sequence $x_{\varepsilon} \in B_L(0)$, such that as $\varepsilon \to 0$, $x_{\varepsilon} \to x$ and

$$u_{\varepsilon}^{1}(x_{\varepsilon}) - \varphi(x_{\varepsilon}) - \varepsilon \phi_{\varepsilon}^{1}(x_{\varepsilon}) = \max_{\substack{x \in B_{L}(0)\\i=1,2}} u_{\varepsilon}^{i}(x) - \varphi(x) - \varepsilon \phi_{\varepsilon}^{i}(x)$$

is attained at the point x_{ε} and for i = 1 (The case with i = 2 can be treated similarly). In this case, we have in particular that

$$u_{\varepsilon}^{2}(x_{\varepsilon}) - u_{\varepsilon}^{1}(x_{\varepsilon}) \leq \varepsilon \left(\phi_{\varepsilon}^{2}(x_{\varepsilon}) - \phi_{\varepsilon}^{1}(x_{\varepsilon})\right).$$

Using the latter and the viscosity criterion for the first equation in (8) we obtain that

$$-\varepsilon(\Delta\varphi(x_{\varepsilon})+\varepsilon\Delta\phi_{\varepsilon}^{1}(x_{\varepsilon}))-|\nabla\varphi(x_{\varepsilon})+\varepsilon\nabla\phi_{\varepsilon}^{1}(x_{\varepsilon})|^{2}-R^{1}(x,I_{\varepsilon}^{1})-\nu^{2}\exp\left(\phi_{\varepsilon}^{2}(x_{\varepsilon})-\phi_{\varepsilon}^{1}(x_{\varepsilon})\right)+\nu^{1}\leq0.$$
 (23)

We notice that, by definition of ϕ_{ε}^1 and ϕ_{ε}^2 , we have

$$-R^{1}(x, I_{\varepsilon}^{1}) - \nu^{2} \exp\left(\phi_{\varepsilon}^{2}(x_{\varepsilon}) - \phi_{\varepsilon}^{1}(x_{\varepsilon})\right) + \nu^{1} = -H(x, I_{\varepsilon}^{1}, I_{\varepsilon}^{2}).$$

From the latter and by letting $\varepsilon \to 0$ in (23) we deduce that

$$-|\nabla\varphi(x)|^2 \le H(x, I^1, I^2),$$

and thus u is a subsolution of (9) in the viscosity sense. The supersolution criterion can be proved in a similar way.

The constraint: From (20) we obtain that $u(x) \leq 0$. To prove that $0 \leq \max_{x \in B_L(0)} u(x)$, we use the lower bounds on I_{ε}^{i} in (18). The proof of this property is classical and we refer to [2, 20] for a detailed proof.

4 Asymptotic behavior of stationary solutions

In this section we prove Theorem 1.2.

Proof. Support of n^i : From (18), we deduce that, along subsequences and for $i = 1, 2, (n_{\varepsilon}^i)_{\varepsilon}$ converges weakly to a measure n^i . The fact that supp $n^i \subset \Omega$, for i = 1, 2, is a subsequence of the Hopf-Cole transformation (7). To prove (11) it is enough to prove $\Omega \subset \Gamma$. To this aim following the idea in [25] we first prove that, for $i = 1, 2, u_{\varepsilon}^i$ are uniformly semi-convex. Recall that the smooth function v is semiconvex with constant C, if we have

$$v_{\xi\xi} \ge -C$$

Let

$$\min\{u_{\varepsilon,\xi\xi}^{i}(x) \mid x \in B_{L}(0), \ i = 1, 2, \ \xi \in \mathbb{R}^{d}, \ |\xi| = 1\} = u_{\varepsilon,\eta\eta}^{1}(x_{\varepsilon}).$$
(24)

The case where the minimum is achieved for i = 2 can be treated similarly. We differentiate twice the first equation in (8) with respect to η and obtain

$$-\varepsilon\Delta u_{\varepsilon,\eta\eta}^{1} = 2\nabla u_{\varepsilon}^{1} \cdot \nabla u_{\varepsilon,\eta\eta}^{1} + 2|\nabla u_{\varepsilon,\eta}^{1}|^{2} + R_{\eta\eta}^{1} + \nu^{2} \left(\left(\frac{u_{\varepsilon,\eta}^{2} - u_{\varepsilon,\eta}^{1}}{\varepsilon} \right)^{2} + \frac{u_{\varepsilon,\eta\eta}^{2} - u_{\varepsilon,\eta\eta}^{1}}{\varepsilon} \right) \exp \left(\frac{u_{\varepsilon}^{2} - u_{\varepsilon}^{1}}{\varepsilon} \right) + \frac{u_{\varepsilon,\eta\eta}^{2} - u_{\varepsilon,\eta\eta}^{1}}{\varepsilon} \right) \exp \left(\frac{u_{\varepsilon}^{2} - u_{\varepsilon}^{1}}{\varepsilon} \right) + \frac{u_{\varepsilon,\eta\eta}^{2} - u_{\varepsilon,\eta\eta}^{1}}{\varepsilon} \right) \exp \left(\frac{u_{\varepsilon}^{2} - u_{\varepsilon}^{1}}{\varepsilon} \right) + \frac{u_{\varepsilon,\eta\eta}^{2} - u_{\varepsilon,\eta\eta}^{1}}{\varepsilon} \right) \exp \left(\frac{u_{\varepsilon}^{2} - u_{\varepsilon}^{1}}{\varepsilon} \right) + \frac{u_{\varepsilon,\eta\eta}^{2} - u_{\varepsilon,\eta\eta}^{1}}{\varepsilon} \right) \exp \left(\frac{u_{\varepsilon}^{2} - u_{\varepsilon}^{1}}{\varepsilon} \right) + \frac{u_{\varepsilon,\eta\eta}^{2} - u_{\varepsilon,\eta\eta}^{1}}{\varepsilon} \right) \exp \left(\frac{u_{\varepsilon}^{2} - u_{\varepsilon}^{1}}{\varepsilon} \right) + \frac{u_{\varepsilon,\eta\eta}^{2} - u_{\varepsilon,\eta\eta}^{1}}{\varepsilon} \right) \exp \left(\frac{u_{\varepsilon,\eta\eta}^{2} - u_{\varepsilon,\eta\eta}^{1}}{\varepsilon} \right) + \frac{u_{\varepsilon,\eta\eta}^{2} - u_{\varepsilon,\eta\eta}^{1}}{\varepsilon} \right) \exp \left(\frac{u_{\varepsilon,\eta\eta}^{2} - u_{\varepsilon,\eta\eta}^{1}}{\varepsilon} \right) + \frac{u_{\varepsilon,\eta\eta}^{2} - u_{\varepsilon,\eta\eta}^{1}}{\varepsilon} \right) \exp \left(\frac{u_{\varepsilon,\eta\eta}^{2} - u_{\varepsilon,\eta\eta}^{1}}{\varepsilon} \right) + \frac{u_{\varepsilon,\eta\eta}^{2} - u_{\varepsilon,\eta\eta}^{1}}{\varepsilon} + \frac{u_{\varepsilon,\eta\eta}^{2} - u_{\varepsilon,\eta\eta}^{1}}{\varepsilon} \right) + \frac{u_{\varepsilon,\eta\eta}^{2} - u_{\varepsilon,\eta\eta}^{1}}{\varepsilon} + \frac{u_{\varepsilon,\eta\eta}^{2} - u_{\varepsilon,\eta\eta}^{1}}{\varepsilon} \right) + \frac{u_{\varepsilon,\eta\eta}^{2} - u_{\varepsilon,\eta\eta}^{1}}{\varepsilon} + \frac{u_{\varepsilon,\eta\eta}^{2} - u_{\varepsilon,\eta\eta}^{1}}{\varepsilon} + \frac{u_{\varepsilon,\eta\eta}^{2} - u_{\varepsilon,\eta\eta}^{1}}{\varepsilon} \right) + \frac{u_{\varepsilon,\eta\eta}^{2} - u_{\varepsilon,\eta\eta}^{2}}{\varepsilon} + \frac{u_{\varepsilon}^{2} - u_{\varepsilon,\eta\eta}^{2}}{\varepsilon} + \frac{u_{\varepsilon,\eta\eta}^{2} - u_{\varepsilon,\eta\eta}^{2}}{\varepsilon} + \frac{u_{\varepsilon,\eta\eta}^{2} - u_{\varepsilon,\eta\eta}^{2}}{\varepsilon} + \frac{u_{\varepsilon,\eta\eta}^{2} - u_{\varepsilon,\eta\eta}^{2}}{\varepsilon} + \frac{u_{\varepsilon,\eta\eta}^{2} - u_{\varepsilon,\eta\eta}^{2} - u_{\varepsilon,\eta\eta}^{2}}{\varepsilon} + \frac{u_{\varepsilon,\eta\eta}^{2} - u_{\varepsilon,\eta\eta}^{2} - u_{\varepsilon,\eta\eta}^{2} - u_{\varepsilon,\eta\eta}^{2} - u_{\varepsilon,\eta\eta}^{2} - u_{\varepsilon,\eta\eta}^{2} + \frac{u_{\varepsilon,\eta\eta}^{2} - u_{\varepsilon,\eta\eta}^{2} - u_{\varepsilon,\eta\eta}^{2} - u_{\varepsilon,\eta\eta}^{2} - u_{\varepsilon,\eta\eta}^{2} - u_{\varepsilon,\eta\eta}^{2}$$

From (24) we obtain that $\Delta u^1_{\varepsilon,\eta\eta}(x_{\varepsilon}) \ge 0$, $\nabla u^1_{\varepsilon,\eta\eta}(x_{\varepsilon}) = 0$ and $u^2_{\varepsilon,\eta\eta}(x_{\varepsilon}) - u^1_{\varepsilon,\eta\eta}(x_{\varepsilon}) \ge 0$. Using (6) It follows that

$$|\nabla u^1_{\varepsilon,\eta}(x_{\varepsilon})|^2 \le \frac{D}{2}$$

Since $u_{\varepsilon,\eta\eta}^1 = \nabla u_{\varepsilon,\eta}^1 \cdot \eta$, we have $|u_{\varepsilon,\eta\eta}^1| \leq |\nabla u_{\varepsilon,\eta}^1|$. We deduce that

$$|u_{\varepsilon,\eta\eta}^1(x_\varepsilon)|^2 \le \frac{D}{2}$$

and thus

$$\min\{u_{\varepsilon,\xi\xi}^{i}(x) \mid x \in B_{L}(0), \ i = 1, 2, \ \xi \in \mathbb{R}^{d}, \ |\xi| = 1\} \ge -\sqrt{\frac{D}{2}}.$$

This proves that u_{ε}^i , for i = 1, 2 are semiconvex functions with constant $-\sqrt{\frac{D}{2}}$. By passing to the limit in $\varepsilon \to 0$ we obtain that u is also semiconvex with the same constant.

A semiconvex function is differentiable at its maximum points. Therefore u is differentiable with $\nabla u = 0$ in the set Ω . From (9), we deduce, that for all $x \in \Omega$, $H(x, I^1, I^2) = 0$, and thus $\Omega \subset \{x \in B_L(0) | H(x, I^1, I^2) = 0\}$. The fact that $\max_{x \in B_L(0)} H(x, I^1, I^2) = 0$ is immediate from (9) and the facts that u is almost everywhere differentiable and $H(x, I^1, I^2)$ is a continuous function.

Value of n^i on the support: Let $\xi \in C_c^{\infty}(B_L(0))$, i.e. ξ is a smooth function with compact support in $B_L(0)$. We multiply (3) by ξ and integrate with respect to x in $B_L(0)$ to obtain, for $\{i, j\} = \{1, 2\},$

$$-\varepsilon^2 \int_{B_L(0)} n^i_{\varepsilon}(x) \Delta \xi(x) dx = \int_{B_L(0)} \xi(x) n^i_{\varepsilon}(x) R^i(x, I^i_{\varepsilon}) dx -\nu^i \int_{B_L(0)} \xi(x) n^i_{\varepsilon}(x) dx + \nu^j \int_{B_L(0)} \xi(x) n^j_{\varepsilon}(x) dx.$$

Since $n_{\varepsilon}^l \longrightarrow n^l$ weakly and $I_{\varepsilon}^l \to I^l$, for l = 1, 2, as $\varepsilon \to 0$, we obtain that, for $\{i, j\} = \{1, 2\}$,

$$\int_{B_L(0)} \xi(x) n^i(x) R^i(x, I^i) dx - \nu^i \int_{B_L(0)} \xi(x) n^i(x) dx + \nu^j \int_{B_L(0)} \xi(x) n^j(x) dx = 0,$$

and thus (13). Finally, (14) follows from (2).

5 Examples of application

In (15)–(17) we give a description of (n^1, n^2) , assuming that the support of n^i , for i = 1, 2, is a set of distinct points, i.e. n^i is a sum of Dirac masses and does not have a continuous distribution. This is what we expect naturally in the models based on darwinian evolution. More precisely, from Volterra-GauseÕs competitive exclusion principle (see [18, 29]) it is well established that in a model with K limiting factors (as nutrients or geographic parameters) at most K distinct species can generally survive. Here we have two limiting factors, represented by I^1 and I^2 , that correspond to the environmental pressures in the two patches. We thus expect to observe only monomorphic or dimorphic situations. This is also the case in the numerical simulations represented in Section 7.

From (11) we know that the support of n^i is included in the set of maximum points of $H(x, I^1, I^2)$, Γ , with (I^1, I^2) limits of $(I_{\varepsilon}^1, I_{\varepsilon}^2)$. If now H is such that, for fixed (I^1, I^2) , the corresponding set Γ consists of isolated points, it follows that the supports of n^1 and n^2 consist also of isolated points. We give an example below where H has clearly this property.

Example 5.1 (monomorphism towards dimorphism) Consider a case with the following values for the parameters of the system

$$R^{1}(x,I) = a^{1}x^{2} + b^{1}x + c^{1} - d^{1}I, \qquad R^{2}(x,I) = a^{2}x^{2} + b^{2}x + c^{2} - d^{2}I,$$
(25)

with

$$a^{i}, b^{i}, c^{i}, d^{i} \in \mathbb{R}, \qquad a^{i} < 0 < d^{i}, \qquad for \ i = 1, 2$$

Then the supports of n^1 and n^2 consist at most of two single points.

We first notice that in the case where there is no migration between patches ($\nu^1 = \nu^2 = 0$), from the results in [20], we know that in patch *i*, the population concentrates in large time on the maximum points of $R^i(\cdot, I^i)$ with I^i the limit of I_{ε}^i . Since R^i is a quadratic function in *x*, it has a unique maximum and thus n^i is a single Dirac mass on this maximum point. However, allowing migration by taking positive values for ν^1 and ν^2 the population can become dimorphic. In Section 7 we give a numerical example where a dimorphic situation appears (see Figure (2)). This is in accordance with the competitive exclusion principle since we have introduced a new limiting factor, which is the choice of habitable zones.

Next, we prove the result:

Proof of Example 5.1. From (11) we have that the stationary solutions concentrate asymptotically on the maximum points of H defined as below

$$H(x, I^1, I^2) = \frac{1}{2}F + \frac{1}{2}\sqrt{F^2 - 4G},$$

with

$$F(x, I^{1}, I^{2}) := R^{1}(x, I^{1}) - \nu^{1} + R^{2}(x, I^{2}) - \nu^{2}, \quad G(x, I^{1}, I^{2}) := (R^{1}(x, I^{1}) - \nu^{1})(R^{2}(x, I^{2}) - \nu^{2}) - \nu^{1}\nu^{2}, \quad (26)$$

Since $\max_{x \in B_L(0)} H(x, I^1, I^2) = 0$, we deduce that

$$\min_{x \in B_L(0)} G(x, I^1, I^2) = 0, \tag{27}$$

and

$$\Gamma = \{ x \in B_L(0) \,|\, H(x, I^1, I^2) = 0 \} = \{ x \in B_L(0) \,|\, G(x, I^1, I^2) = 0 \}.$$
(28)

For fixed (I^1, I^2) , $G(x, I^1, I^2)$ is a polynomial of order 4. Therefore it has at most two maximum points. It follows that Γ consists of one or two distinct points. \Box

Example 5.2 (An asymmetric case) We assume that the parameters are such that the support of n^i , for i = 1, 2, consists of isolated points, and we have

$$R^{i}(x,I) = R^{i}(x) - cI, \quad \text{for } i = 1,2, \quad R^{1}(x) = R^{2}(\tau(x)), \quad \text{for all } x \in B_{L}(0) \text{ and } \quad \nu^{1} = \nu^{2} = \nu,$$
(29)

with $\tau : B_L(0) \to B_L(0)$ such that $\tau \circ \tau = \text{Id.}$ Let (I^1, I^2) be a limit point of $(I_{\varepsilon}^1, I_{\varepsilon}^2)$. We have $I^1 = I^2 = I$, where I is such that

$$\max_{x} H(x, I, I) = \min_{x} G(x, I, I) = 0,$$

with H and G defined respectively in (10) and (26). In particular, if $\bar{x} \in \Gamma$ then we have $\tau(\bar{x}) \in \Gamma$, with Γ defined in (12).

Assumption (29) covers the case where the growth terms have the following forms

$$R^{1}(x) = f(|x - a|), \qquad R^{2}(x) = f(|x + a|),$$

with $f: B_L(0) \to \mathbb{R}$ a function and a constant (we consider the application $\tau(x) = -x$). In this case the competition term in the patches have a simple form, such that for instance because of a difference in the temperature, the fitness, in absence of migration, has a shift in traits from one zone to another. We can thus characterize the limit in this case. If moreover, we suppose that the growth terms satisfy (25), we conclude that in the limit while $\varepsilon \to 0$, the population, is whether monomorphic with a single Dirac mass at the origin, or it is dimorphic with two symmetric Dirac masses, one of the winning traits being more favorable for zone 1 and the other one being more favorable for zone 2.

Proof of Example 5.2. We prove the claim by contradiction and we assume that $I^1 \neq I^2$. Without loss of generality we suppose that $I^1 < I^2$. Let $\bar{x}_j \in \text{supp n}^1$. From (11) and (28), we have that G has a minimum in \bar{x}_j and in particular, $G(\bar{x}_j) \leq G(\tau(\bar{x}_j))$, namely,

$$(R^{1}(\bar{x}_{j}) - I^{1} - \nu)(R^{2}(\bar{x}_{j}) - I^{2} - \nu) \leq (R^{1}(\tau(\bar{x}_{j})) - I^{1} - \nu)(R^{2}(\tau(\bar{x}_{j})) - I^{2} - \nu).$$

It follows that

$$(R^{1}(\bar{x}_{j}) - I^{1} - \nu)(R^{2}(\bar{x}_{j}) - I^{2} - \nu) \leq (R^{2}(\bar{x}_{j}) - I^{1} - \nu)(R^{1}(\bar{x}_{j}) - I^{2} - \nu).$$

We deduce that

$$0 \le (I^1 - I^2) \left(R^2(\bar{x}_j) - R^1(\bar{x}_j) \right),\,$$

and thus

$$R^2(\bar{x}_j) \le R^1(\bar{x}_j).$$

From the latter, $I^1 < I^2$ and (16) we obtain that

$$\rho_j^2 < \rho_j^1.$$

Since this is true for all $\bar{x}_j \in \text{supp } n^1 = \text{supp } n^2$, we obtain from (17) that $I^2 < I^1$. This is a contradiction and thus $I^1 = I^2$.

6 The case with several patches

The result can be extended to the case with more than two patches. The model for K patches is written as

$$\begin{cases} -\varepsilon^2 \Delta n_{\varepsilon}^i = n_{\varepsilon}^i R^i(x, I_{\varepsilon}^i) + \sum_j \nu^{ij} n_{\varepsilon}^j - \nu^{ii} n_{\varepsilon}^i & \text{in } B_L(0) \text{ and for } i \in \{1, \cdots, K\}, \\ \nabla n_{\varepsilon}^i \cdot \vec{n} = 0 & \text{in } \partial B_L(0) \text{ and for } i \in \{1, \cdots, K\}, \end{cases}$$
(30)

with

$$I_{\varepsilon}^{i} = \int \psi(x) n_{\varepsilon}^{i}(x) dx, \quad \text{for } i \in \{1, \cdots, K\}.$$
(31)

We suppose that $(n_{\varepsilon}^1, \cdots, n_{\varepsilon}^K)$ is a solution of (30)–(31) such that

$$\min(I_{\varepsilon}^{1}, \cdots, I_{\varepsilon}^{K}) \leq I_{M}, \qquad I_{m} \leq \max(I_{\varepsilon}^{1}, \cdots, I_{\varepsilon}^{K}), \qquad (I_{\varepsilon}^{1}, \cdots, I_{\varepsilon}^{K}) \xrightarrow[\varepsilon \to 0]{} (I^{1}, \cdots, I^{K}).$$
(32)

We also replace assumption (6) by

$$|R^{i}(x,I)| \le C, \quad -D \le R^{i}_{\xi\xi}(x,I), \quad \text{for } x \in B_{L}(0), \ 0 \le I, \ \xi \in \mathbb{R}^{d}, \ |\xi| = 1 \text{ and } i = 1, \cdots, K,$$
 (33)

and we use again the Hopf-Cole transformation

$$n_{\varepsilon}^{i} = \exp(\frac{u_{\varepsilon}^{i}}{\varepsilon}), \quad \text{for } i = 1, \cdots, K.$$

To present the result we also introduce the following matrix

$$\mathcal{B} = \begin{pmatrix} R^1(x, I^1) - \nu^{11} & \cdots & \nu^{1K} \\ \vdots & \ddots & \vdots \\ \nu^{K1} & \cdots & R^K(x, I^K) - \nu^{KK} \end{pmatrix},$$

and as in the case with two patches we define

$$\Omega = \{x \in B_L(0) \mid u(x) = 0\}, \quad \Gamma = \{x \in B_L(0) \mid H(x, I^1, \cdots, I^K) = \max_{x \in B_L(0)} H(x, I^1, \cdots, I^K) = 0\}.$$

We have

Theorem 6.1 We assume that $(n_{\varepsilon}^1, \dots, n_{\varepsilon}^K)$ is a solution of (30)–(31) with (4), (32) and (33). Then, after extraction of a subsequence, the sequences $(u_{\varepsilon}^i)_{\varepsilon}$, for $i = 1, \dots, K$, converge to a continuous function $u \in C(B_L(0))$ that is a viscosity solution to the following equation

$$\begin{cases} -|\nabla u|^2 = H(x, I^1, \cdots, I^K), \quad \text{ in } B_L(0) \\\\ \max_{x \in B_L(0)} u(x) = 0, \end{cases}$$

with $H(x, I^1, I^2)$ the largest eigenvalue of the matrix \mathcal{B} . Let n^i , for $i = 1, \dots, K$, be a weak limit of n^i_{ε} along this subsequence. We have

supp
$$n^i \subset \Omega \cap \Gamma$$
, for $i = 1, \cdots, K$

Moreover, if the support of n^i , for $i = 1, \dots, K$, is a set of distinct points: supp $n^i \subset \{x_1, x_2, \dots, x_l\}$, we then have

$$n^{i} = \sum_{j=1}^{l} \rho_{j}^{i} \delta(x - x_{j}), \qquad \text{for } i = 1, \cdots, K,$$

with $\begin{pmatrix} \rho_j^1 \\ \vdots \\ \rho_j^K \end{pmatrix}$ the eigenvector corresponding to the largest eigenvalue of \mathcal{B} at the point x_j , which is 0, coupled by

$$\sum_{j} \rho_{j}^{i} \psi(x_{j}) = I^{i}$$

Proof. The proof of Theorem 6.1 follows along the same lines as the one of Theorem 1.1 and Theorem 1.2. The only difference is in the proof of lower and upper bounds on u_{ε} which are obtained using the uniform bounds on I_{ε}^{i} . Indeed Assumption (32) is slightly weaker than (18). To prove uniform bounds on u_{ε}^{i} , with $i = 1, \dots, K$, using (32) we first prove that for an index $j \in \{1, \dots, K\}$ which is such that the minimum (respectively the maximum) of (I^{1}, \dots, I^{K}) is attained for $I^{j}, u_{\varepsilon}^{j}$ is uniformly bounded from above (respectively from below), then we use an estimate of type (19) to obtain a uniform bound from above (respectively from below) on u_{ε}^{i} for all $i \in \{1, \dots, K\}$.

7 Time dependent problem and numerics

How well the asymptotics of the solutions of (3) (that are stationary solutions of (1)) approximate the large time behavior of the solution of the time-dependent problem (1), while ε vanishes ? In this section, using numerical simulations we try to answer to this question.

The numerical simulations for (1) have been performed in Scilab using the following parameters

$$R^{1}(x,I) = 5 - (x+1)^{2} + x - I, \quad R^{2}(x,I) = 5 - (x-1)^{2} - x - I, \quad \nu^{1} = \nu^{2} = 1, \quad \varepsilon = 0.0001, \quad L = 2$$
(34)

We notice that these parameters verify the properties in both examples 5.1 and 5.2. Therefore, we expect that the stationary solutions are concentrated on one or two Dirac masses that are symmetric with respect to the origin. As we observe in Figure 1, the solutions n_{ε}^1 and n_{ε}^2 of the time-dependent problem with the above parameters concentrate in large time on a single Dirac mass at the origin, which is the mean value of the favorable traits in each zone in absence of migration. In this simulation,

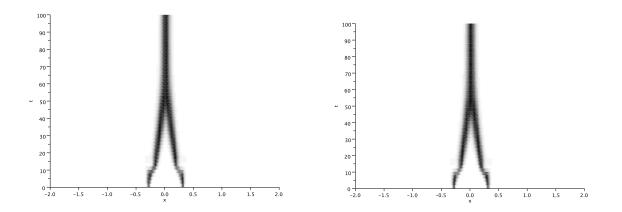


Figure 1: Dynamics of the time-dependent problem (1) with parameters given in (34). In both figures, horizontally is trait x and vertically is time t. The gray layers represent the value of $n_{\varepsilon}^{1}(\text{left})$ and $n_{\varepsilon}^{2}(\text{right})$. Initially n_{ε}^{1} is concentrated on x = -0.3 and n_{ε}^{2} is concentrated on x = 0.3. Due to migration both traits appear rapidly in the two patches, but in large time only one dominant trait persists. This point is the mean value of favorable traits in each patch in absence of migration.

initially n_{ε}^1 is concentrated on x = -0.3 and n_{ε}^2 is concentrated on x = 0.3. Depending on the parameters of the model, one can also observe stability in large time of dimorphic situations. Consider for instance the following parameters

$$R^{1}(x,I) = 3.2 - (x+1)^{2} + .1 \times x - I, \quad R^{2}(x,I) = 3.2 - (x-1)^{2} - .1 \times x - I,$$

$$\nu^{1} = \nu^{2} = .5, \quad \varepsilon = 0.0001, \quad L = 2.$$
(35)

These parameters still verify the properties in both examples 5.1 and 5.2, however in this case the solutions n_{ε}^{1} and n_{ε}^{2} of the time-dependent problem (1) concentrate in large time on two distinct Dirac masses, one of them more favorable to patch 1 and the second one more favorable to patch 2 (see Figure 2). We note indeed that, in absence of migration, the best trait of adaptation in patch 1 is x = -0.95 and in patch 2 is x = 0.95. In presence of migration, the two initial traits appear immediately in the two patches and evolve to two points, one close to x = -0.6 and the other close to x = 0.6.

Although, the position of Dirac masses, for the time-dependent problem (1), seems to be stable in large time in the numerical simulations, n_{ε}^1 and n_{ε}^2 do not converge in general to stationary solutions. We indeed can find some cases where the total masses, I_{ε}^1 and I_{ε}^2 have an oscillatory behavior. In particular, with parameters given by (34) although the positions of Dirac masses converge to the origin, the total mass is oscillating (see Figure 3). In particular, we can compute numerically the value of the function $G(x, I_{\varepsilon}^1(t), I_{\varepsilon}^2(t))$, defined in (26), for large times. We observe that the minimum of this function is not close to 0, for large t, as it should be in the case of convergence to stationary solutions according to (27) (see Figure 4).

Acknowledgments: The author benefits from a 2 year "Fondation Mathématique Jacques Hadamard" (FMJH) postdoc scholarship. She would like to thank Ecole Polytechnique for its hospitality. She is also grateful to Clément Fabre for useful discussions.

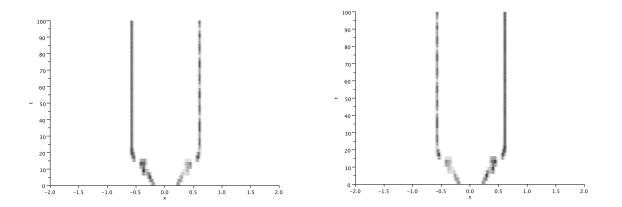


Figure 2: Dynamics of the time-dependent problem (1) with parameters given in (35). In both figures, horizontally is trait x and vertically is time t. The gray layers represent the value of $n_{\varepsilon}^{1}(\text{left})$ and $n_{\varepsilon}^{2}(\text{right})$. In absence of migration, the best trait of adaptation in patch 1 is x = -0.95 and in patch 2 is x = 0.95. Initially n_{ε}^{1} is concentrated on x = -0.2 and n_{ε}^{2} is concentrated on x = 0.2. Due to migration both traits appear rapidly in the two patches, and evolve to two points close to -0.6 and 0.6.

References

- [1] V. Bansaye and A. Lambert. Past, growth and persistence of source-sink metapopulations. *Preprint*.
- [2] G. Barles, S. Mirrahimi, and B. Perthame. Concentration in Lotka-Volterra parabolic or integral equations: a general convergence result. *Methods Appl. Anal.*, 16(3):321–340, 2009.
- [3] J. Busca and B. Sirakov. Harnack type estimates for nonlinear elliptic systems and applications. Ann. Inst. H. Poincaré Anal. Non Linéaire, 21:543–590, 2004.
- [4] A. Calsina and S. Cuadrado. Stationary solutions of a selection mutation model: The pure mutation case. Mathematical Models and Methods in Applied Sciences, 15(7):1091–1117, 2005.
- [5] J. A. Carrillo, S. Cuadrado, and B. Perthame. Adaptive dynamics via Hamilton-Jacobi approach and entropy methods for a juvenile-adult model. *Math. Biosci.*, 205(1):137–161, 2007.
- [6] N. Champagnat, R. Ferrière, and S. Méléard. From individual stochastic processes to macroscopic models in adaptive evolution. *Stoch. Models*, 24(suppl. 1):2–44, 2008.
- [7] N. Champagnat, R. Ferrière, and S. Méléard. Individual-based probabilistic models of adaptive evolution and various scaling approximations, volume 59 of Progress in Probability. Birkhäuser, 2008.
- [8] N. Champagnat and P.-E. Jabin. The evolutionary limit for models of populations interacting competitively via several resources. *Journal of Differential Equations*, 261:179–195, 2011.
- [9] M. G. Crandall, H. Ishii, and P.-L. Lions. User's guide to viscosity solutions of second order partial differential equations. Bull. Amer. Math. Soc. (N.S.), 27(1):1–67, 1992.

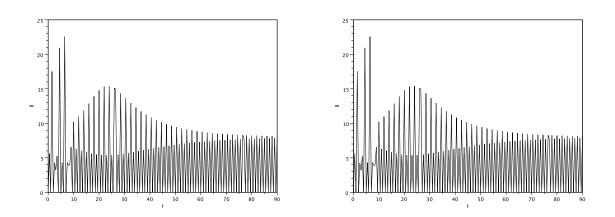


Figure 3: Dynamics of the total masses: $I_{\varepsilon}^{1}(t)(\text{left})$ and $I_{\varepsilon}^{2}(t)(\text{right})$, using the parameters in (34). In both patches, we observe oscillations.

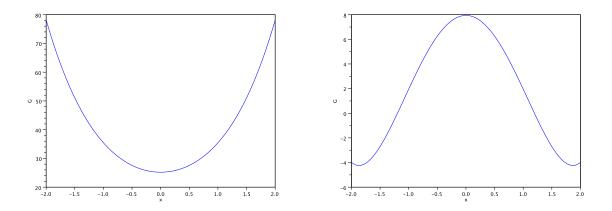


Figure 4: The value of $G(\cdot, I_{\varepsilon}^{1}(t), I_{\varepsilon}^{2}(t))$ defined in (26), at time t = 100 (left) and t = 99 (right).

- [10] L. Desvillettes, P.-E. Jabin, S. Mischler, and G. Raoul. On mutation-selection dynamics for continuous structured populations. *Commun. Math. Sci.*, 6(3):729–747, 2008.
- [11] O. Diekmann. A beginner's guide to adaptive dynamics. In Mathematical modelling of population dynamics, volume 63 of Banach Center Publ., pages 47–86. Polish Acad. Sci., Warsaw, 2004.
- [12] O. Diekmann, P.-E. Jabin, S. Mischler, and B. Perthame. The dynamics of adaptation: an illuminating example and a Hamilton-Jacobi approach. *Th. Pop. Biol.*, 67(4):257–271, 2005.
- [13] I. Eshel. Evolutionary and continuous stability. Journal of Theoretical Biology, 103(1):99 111, 1983.
- [14] L.C. Evans. The perturbed test function method for viscosity solutions of nonlinear PDE. Proc. R. Soc. Edinb. Sec. A, 111:359–375, 1989.

- [15] S. A. H. Geritz, E. Kisdi, G. Mészena, and J. A. J. Metz. Evolutionarily singular strategies and the adaptive growth and branching of the evolutionary tree. *Evol. Ecol*, 12:35–57, 1998.
- [16] S. A. H. Geritz, J. A. J. Metz, E. Kisdi, and G. Meszéna. Dynamics of adaptation and evolutionary branching. *Phys. Rev. Lett.*, 78(10):2024–2027, Mar 1997.
- [17] P.-E. Jabin and G. Raoul. Selection dynamics with competition. J. Math. Biol., To appear.
- [18] S. A. Levin. Community equilibria and stability, and an extension of the competitive exclusion principle. *The American Naturalist*, 104:413–423, 1970.
- [19] S. Lion and M. van Baalen. Self-structuring in spatial evolutionary ecology. *Ecology Letters*, 11:277–295, 2008.
- [20] A. Lorz, S. Mirrahimi, and B. Perthame. Dirac mass dynamics in multidimensional nonlocal parabolic equations. *Comm. Partial Differential Equations*, 36(6):1071–1098, 2011.
- [21] J. Maynard Smith and G. R. Price. The logic of animal conflict. *Nature*, 246:15–18, 1973.
- [22] G. Meszéna, M. Gyllenberg, F. J. Jacobs, and J. A. J. Metz. Link between population dynamics and dynamics of Darwinian evolution. *Phys. Rev. Lett.*, 95(7):078105.1–078105.4, Aug 2005.
- [23] J. A. J. Metz, R. M. Nisbet, and S. A. H. Geritz. How should we define "fitness" for general ecological scenarios? *TREE*, 7:198–202, 1992.
- [24] S. Mirrahimi and P.E. Souganidis. A homogenization approach for the motion of motor proteins. Nonlinear Differential Equations and Applications NoDEA, To appear.
- [25] B. Perthame and G. Barles. Dirac concentrations in Lotka-Volterra parabolic PDEs. Indiana Univ. Math. J., 57(7):3275–3301, 2008.
- [26] B. Perthame and P. E. Souganidis. Asymmetric potentials and motor effect: a homogenization approach. Annales de l'Institut Henri Poincare (C) Non Linear Analysis, 26(6):2055 2071, 2009.
- [27] B. Perthame and P.E. Souganidis. Asymmetric potentials and motor effect: a large deviation approach. Arch. Ration. Mech. Anal., 193(1):153–169, 2009.
- [28] G. Raoul. Long time evolution of populations under selection and vanishing mutations. Acta Applicandae Mathematica, 114, 2011.
- [29] T. W. Schoener. Resource partitioning in ecological communities. Science, 13:27–39, 1974.
- [30] A. Szilágyi and G. Meszéna. Two-patch model of spatial niche segregation. Evolutionary Ecology, 23:187–205, 2009.