# Introduction to Optimization Derivative-Free Optimization / Blackbox Methods II

December 4, 2015 École Centrale Paris, Châtenay-Malabry, France



Dimo Brockhoff INRIA Lille – Nord Europe

# **Course Overview**

Date		Topic
Mon, 21.9.2015		Introduction
Mon, 28.9.2015	D	Basic Flavors of Complexity Theory
Mon, 5.10.2015	D	Greedy algorithms
Mon, 12.10.2015	D	Branch and bound (switched w/ dynamic programming)
Mon, 2.11.2015	D	Dynamic programming [salle Proto]
Fri, 6.11.2015	D	Approximation algorithms and heuristics [S205/S207]
Mon, 9.11.2015	С	Introduction to Continuous Optimization I [S118]
Fri, 13.11.2015	С	Introduction to Continuous Optimization II [from here onwards always: S205/S207]
Fri, 20.11.2015	С	Gradient-based Algorithms [+ finishing the intro]
Fri, 27.11.2015	С	End of Gradient-based Algorithms + Linear Programming Stochastic Optimization and Derivative Free Optimization I
Fri, 4.12.2015	C	Stochastic Optimization and Derivative Free Optimization II
Tue, 15.12.2015		Exam (in salle Proto)

## **Lecture Overview Continuous Optimization**

## **Introduction to Continuous Optimization**

- examples (from ML / black-box problems)
- typical difficulties in optimization (e.g. constraints)

#### **Mathematical Tools to Characterize Optima**

- reminders about differentiability, gradient, Hessian matrix
- unconstrained optimization
  - first and second order conditions
  - convexity
- constrained optimization

#### **Gradient-based Algorithms**

quasi-Newton method (BFGS)

## **Derivative-free Optimization/ Stochastic Blackbox Optimization**

- CMA-ES
- PhD thesis possible on this topic
   strongly related to ML, new promising research area, interesting open questions

#### **CMA-ES** in a Nutshell

**Evolution Strategies (ES)** 

A Search Template

#### The CMA-ES

Input:  $m \in \mathbb{R}^n$ ,  $\sigma \in \mathbb{R}_+$ ,  $\lambda$ 

Initialize: C = I, and  $p_c = 0$ ,  $p_{\sigma} = 0$ ,

Set:  $c_c \approx 4/n$ ,  $c_\sigma \approx 4/n$ ,  $c_1 \approx 2/n^2$ ,  $c_\mu \approx \mu_w/n^2$ ,  $c_1 + c_\mu \le 1$ ,  $d_\sigma \approx 1 + \sqrt{\frac{\mu_w}{n}}$ ,

and  $w_{i=1...\lambda}$  such that  $\mu_w = \frac{1}{\sum_{i=1}^{\mu} w_i^2} \approx 0.3 \lambda$ 

#### While not terminate

$$egin{aligned} x_i &= m{m} + \sigma \, m{y}_i, \quad m{y}_i \sim \mathcal{N}_i(\mathbf{0}, \mathbf{C}) \,, \quad \text{for } i = 1, \ldots, \lambda \ m{m} \leftarrow \sum_{i=1}^{\mu} w_i \, m{x}_{i:\lambda} &= m{m} + \sigma \, m{y}_w \quad \text{where } m{y}_w = \sum_{i=1}^{\mu} w_i \, m{y}_{i:\lambda} \quad \text{update mean} \ m{p}_c \leftarrow (1-c_c) \, m{p}_c + 1 \!\!\! 1_{\{\parallel p_\sigma \parallel < 1.5 \sqrt{n}\}} \sqrt{1-(1-c_c)^2} \sqrt{\mu_w} \, m{y}_w \quad \text{cumulation for } \mathbf{C} \ m{p}_\sigma \leftarrow (1-c_\sigma) \, m{p}_\sigma + \sqrt{1-(1-c_\sigma)^2} \sqrt{\mu_w} \, \mathbf{C}^{-\frac{1}{2}} \, m{y}_w \quad \text{cumulation for } \sigma \ \mathbf{C} \leftarrow (1-c_1-c_\mu) \, \mathbf{C} + c_1 \, m{p}_c \, m{p}_c^{\, \mathrm{T}} + \sum^{\mu} \mbox{violate } \mathbf{C} \ \mbox{violate } \mathbf{C}$$

 $\sigma \leftarrow \sigma \times \exp\left(\frac{c_{\sigma}}{d_{\sigma}}\left(\frac{\|p_{\sigma}\|}{\mathsf{E}\|\mathcal{N}(\mathbf{0},\mathbf{I})\|}-1\right)\right)$ 

Not covered on this slide: termination encoding

#### Goal:

Understand the main principles of this state-of-the-art algorithm.

16/81

# **Copyright Notice**

- Last slide was taken from https://www.lri.fr/~hansen/copenhagen-cma-es.pdf (copyright by Nikolaus Hansen, one of the main inventors of the CMA-ES algorithms)
- In the following, I will borrow more slides from there and from http://researchers.lille.inria.fr/~brockhof/optimiza tionSaclay/slides/20151106-continuousoptIV.pdf (by Anne Auger)
- In the following and the online material in particular, I refer to these pdfs as [Hansen, p. X] and [Auger, p. Y] respectively.

## **CMA-ES: Stochastic Search Template**

A stochastic blackbox search template to minimize  $f: \mathbb{R}^n \to \mathbb{R}$ Initialize distribution parameters  $\theta$ , set population size  $\lambda \in \mathbb{N}$ While happy do:

- Sample distribution  $P(x|\theta) \to x_1, ..., x_{\lambda} \in \mathbb{R}^n$
- Evaluate  $x_1, ..., x_{\lambda}$  on f
- Update parameters  $\theta \leftarrow F_{\theta}(\theta, x_1, ..., x_{\lambda}, f(x_1), ..., f(x_{\lambda}))$

For CMA-ES and evolution strategies in general:

sample distributions = multivariate Gaussian distributions

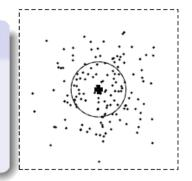
# Sampling New Candidate Solutions (Offspring)

## **Evolution Strategies**

New search points are sampled normally distributed

$$\mathbf{x}_i \sim \mathbf{m} + \sigma \mathcal{N}_i(\mathbf{0}, \mathbf{C})$$
 for  $i = 1, \dots, \lambda$ 

as perturbations of m, where  $x_i, m \in \mathbb{R}^n$ ,  $\sigma \in \mathbb{R}_+$ ,  $\mathbb{C} \in \mathbb{R}^{n \times n}$ 



#### where

- the mean vector  $m \in \mathbb{R}^n$  represents the favorite solution
- the so-called step-size  $\sigma \in \mathbb{R}_+$  controls the step length
- the covariance matrix  $\mathbb{C} \in \mathbb{R}^{n \times n}$  determines the shape of the distribution ellipsoid

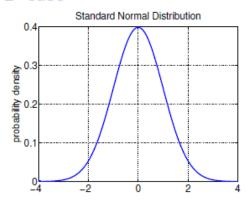
here, all new points are sampled with the same parameters

it remains to show how to adapt the parameters, but for now: normal distributions

from [Auger, p. 10]

#### Normal Distribution

#### 1-D case



probability density of the 1-D standard normal distribution  $\mathcal{N}(0,1)$ 

(expected (mean) value, variance) = (0,1)

$$p(x) = \frac{1}{\sqrt{2\pi}} \exp\left(-\frac{x^2}{2}\right)$$

#### General case

Normal distribution  $\mathcal{N}(\mathbf{m}, \sigma^2)$ 

(expected value, variance) = 
$$(\mathbf{m}, \sigma^2)$$
 density:  $p_{\mathbf{m},\sigma}(x) = \frac{1}{\sqrt{2\pi}\sigma} \exp\left(-\frac{(x-\mathbf{m})^2}{2\sigma^2}\right)$ 

- A normal distribution is entirely determined by its mean value and variance
- ▶ The family of normal distributions is closed under linear transformations: if X is normally distributed then a linear transformation aX + b is also normally distributed
- **Exercice:** Show that  $\mathbf{m} + \sigma \mathcal{N}(0, 1) = \mathcal{N}(\mathbf{m}, \sigma^2)$

#### Normal Distribution

General case

A random variable following a 1-D normal distribution is determined by its mean value m and variance  $\sigma^2$ .

In the *n*-dimensional case it is determined by its mean vector and covariance matrix

#### Covariance Matrix

If the entries in a vector  $\boldsymbol{X} = (X_1, \dots, X_n)^T$  are random variables, each with finite variance, then the covariance matrix  $\Sigma$  is the matrix whose (i,j) entries are the covariance of  $(X_i, X_i)$ 

$$\Sigma_{ij} = \operatorname{cov}(X_i, X_j) = \operatorname{E}\left[(X_i - \mu_i)(X_j - \mu_j)\right]$$

where  $\mu_i = E(X_i)$ . Considering the expectation of a matrix as the expectation of each entry, we have

$$\Sigma = \mathrm{E}[(X - \mu)(X - \mu)^T]$$

 $\Sigma$  is symmetric, positive definite

from [Auger, p. 12]

## The Multi-Variate (*n*-Dimensional) Normal Distribution

Any multi-variate normal distribution  $\mathcal{N}(m, \mathbb{C})$  is uniquely determined by its mean value  $m \in \mathbb{R}^n$  and its symmetric positive definite  $n \times n$  covariance matrix  $\mathbb{C}$ .

density: 
$$p_{\mathcal{N}(m,C)}(x) = \frac{1}{(2\pi)^{n/2}|C|^{1/2}} \exp\left(-\frac{1}{2}(x-m)^{\mathrm{T}}C^{-1}(x-m)\right)$$
,

## The Multi-Variate (n-Dimensional) Normal Distribution

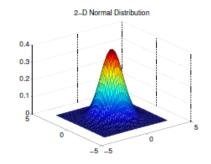
Any multi-variate normal distribution  $\mathcal{N}(m, \mathbb{C})$  is uniquely determined by its mean value  $m \in \mathbb{R}^n$  and its symmetric positive definite  $n \times n$  covariance matrix  $\mathbb{C}$ .

density: 
$$p_{\mathcal{N}(m,C)}(x) = \frac{1}{(2\pi)^{n/2}|C|^{1/2}} \exp\left(-\frac{1}{2}(x-m)^{\mathrm{T}}C^{-1}(x-m)\right)$$
,

#### The mean value m

- determines the displacement (translation)
- value with the largest density (modal value)
- the distribution is symmetric about the distribution mean

$$\mathcal{N}(\mathbf{m}, \mathbf{C}) = \mathbf{m} + \mathcal{N}(\mathbf{0}, \mathbf{C})$$



## The Multi-Variate (*n*-Dimensional) Normal Distribution

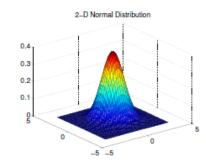
Any multi-variate normal distribution  $\mathcal{N}(m, \mathbb{C})$  is uniquely determined by its mean value  $m \in \mathbb{R}^n$  and its symmetric positive definite  $n \times n$  covariance matrix  $\mathbb{C}$ .

density: 
$$p_{\mathcal{N}(m,C)}(x) = \frac{1}{(2\pi)^{n/2}|C|^{1/2}} \exp\left(-\frac{1}{2}(x-m)^{\mathrm{T}}C^{-1}(x-m)\right)$$
,

#### The mean value m

- determines the displacement (translation)
- value with the largest density (modal value)
- the distribution is symmetric about the distribution mean

$$\mathcal{N}(\mathbf{m}, \mathbf{C}) = \mathbf{m} + \mathcal{N}(0, \mathbf{C})$$



#### The covariance matrix C

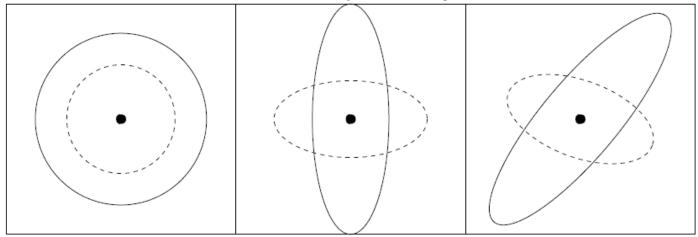
- determines the shape
- **period** geometrical interpretation: any covariance matrix can be uniquely identified with the iso-density ellipsoid  $\{x \in \mathbb{R}^n \mid (x m)^{\mathrm{T}} \mathbf{C}^{-1} (x m) = 1\}$

from [Auger, p. 13]

## **Covariance Matrix: Lines of Equal Density**

...any covariance matrix can be uniquely identified with the iso-density ellipsoid  $\{x \in \mathbb{R}^n \,|\, (x-m)^{\mathrm{T}}\mathbf{C}^{-1}(x-m)=1\}$ 

#### Lines of Equal Density



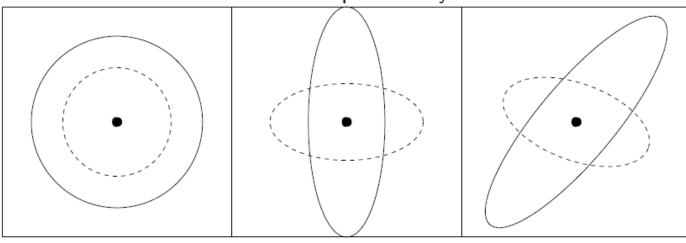
 $\mathcal{N}(\mathbf{m}, \sigma^2 \mathbf{I}) \sim \mathbf{m} + \sigma \mathcal{N}(\mathbf{0}, \mathbf{I})$ one degree of freedom  $\sigma$ components are independent standard normally distributed

where I is the identity matrix (isotropic case) and D is a diagonal matrix (reasonable for separable problems) and  $\mathbf{A} \times \mathcal{N}(\mathbf{0}, \mathbf{I}) \sim \mathcal{N}\left(\mathbf{0}, \mathbf{A}\mathbf{A}^{\mathrm{T}}\right)$  holds for all A.

# **Covariance Matrix: Lines of Equal Density**

... any covariance matrix can be uniquely identified with the iso-density ellipsoid  $\{x \in \mathbb{R}^n \mid (x-m)^{\mathrm{T}}\mathbf{C}^{-1}(x-m)=1\}$ 

#### Lines of Equal Density



 $\mathcal{N}\left(\mathbf{m}, \sigma^2 \mathbf{I}\right) \sim \mathbf{m} + \sigma \mathcal{N}(\mathbf{0}, \mathbf{I})$  one degree of freedom  $\sigma$  components are independent standard normally distributed

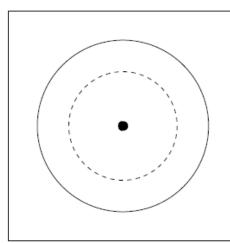
 $\mathcal{N}\left(\mathbf{m}, \mathbf{D}^2\right) \sim \mathbf{m} + \mathbf{D}\,\mathcal{N}(\mathbf{0}, \mathbf{I})$  n degrees of freedomcomponents are independent, scaled

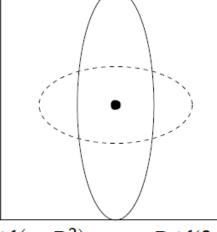
where I is the identity matrix (isotropic case) and D is a diagonal matrix (reasonable for separable problems) and  $\mathbf{A} \times \mathcal{N}(\mathbf{0}, \mathbf{I}) \sim \mathcal{N}(\mathbf{0}, \mathbf{A}\mathbf{A}^{\mathrm{T}})$  holds for all A.

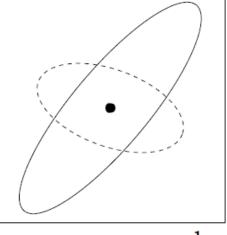
# **Covariance Matrix: Lines of Equal Density**

...any covariance matrix can be uniquely identified with the iso-density ellipsoid  $\{x \in \mathbb{R}^n \mid (x-m)^{\mathrm{T}}\mathbf{C}^{-1}(x-m)=1\}$ 

#### Lines of Equal Density







 $\mathcal{N}\left(\mathbf{m}, \sigma^2 \mathbf{I}\right) \sim \mathbf{m} + \sigma \mathcal{N}(\mathbf{0}, \mathbf{I})$  one degree of freedom  $\sigma$  components are independent standard normally distributed

 $\mathcal{N}\left(\mathbf{m}, \mathbf{D}^2\right) \sim \mathbf{m} + \mathbf{D}\,\mathcal{N}(\mathbf{0}, \mathbf{I})$   $\mathbf{n}$  degrees of freedom components are independent, scaled

 $\mathcal{N}(m, \mathbf{C}) \sim m + \mathbf{C}^{\frac{1}{2}} \mathcal{N}(\mathbf{0}, \mathbf{I})$  $(n^2 + n)/2$  degrees of freedom components are correlated

where I is the identity matrix (isotropic case) and D is a diagonal matrix (reasonable for separable problems) and  $\mathbf{A} \times \mathcal{N}(\mathbf{0}, \mathbf{I}) \sim \mathcal{N}(\mathbf{0}, \mathbf{A}\mathbf{A}^{\mathrm{T}})$  holds for all A.

## **Adaptation of Sample Distribution Parameters**

Adaptation: What do we want to achieve?

New search points are sampled normally distributed

$$m{x}_i \sim m{m} + \sigma \, \mathcal{N}_i(\mathbf{0}, \mathbf{C}) \qquad ext{for } i = 1, \dots, \lambda$$
 where  $m{x}_i, m{m} \in \mathbb{R}^n, \ \sigma \in \mathbb{R}_+, \ m{C} \in \mathbb{R}^{n \times n}$ 

- the mean vector should represent the favorite solution
- the step-size controls the step-length and thus convergence rate

should allow to reach fastest convergence rate possible

▶ the covariance matrix  $C \in \mathbb{R}^{n \times n}$  determines the shape of the distribution ellipsoid

adaptation should allow to learn the "topography" of the problem particulary important for ill-conditionned problems  $\mathbf{C} \propto \mathbf{H}^{-1} \text{ on convex quadratic functions}$ 

from [Auger, p. 16]

# Adaptation of the Mean

## Plus and Comma Selection

Evolution Strategies (ES)

The Normal Distribution

## **Evolution Strategies**

#### Terminology

 $\mu$ : # of parents,  $\lambda$ : # of offspring

#### Plus (elitist) and comma (non-elitist) selection

 $(\mu + \lambda)$ -ES: selection in {parents}  $\cup$  {offspring}

 $(\mu, \lambda)$ -ES: selection in {offspring}

#### (1+1)-ES

Sample one offspring from parent *m* 

$$\mathbf{x} = \mathbf{m} + \sigma \, \mathcal{N}(\mathbf{0}, \mathbf{C})$$

If x better than m select

$$m \leftarrow x$$

# Non-Elitism and Weighted Recombination

Evolution Strategies (ES)

The Normal Distribution

# The $(\mu/\mu, \lambda)$ -ES

Non-elitist selection and intermediate (weighted) recombination

Given the *i*-th solution point 
$$x_i = m + \sigma \underbrace{\mathcal{N}_i(\mathbf{0}, \mathbf{C})}_{=:y_i} = m + \sigma y_i$$

Let  $x_{i:\lambda}$  the *i*-th ranked solution point, such that  $f(x_{1:\lambda}) \leq \cdots \leq f(x_{\lambda:\lambda})$ . The new mean reads

$$\mathbf{m} \leftarrow \sum_{i=1}^{\mu} w_i \mathbf{x}_{i:\lambda} = \mathbf{m} + \sigma \sum_{i=1}^{\mu} w_i \mathbf{y}_{i:\lambda}$$

where

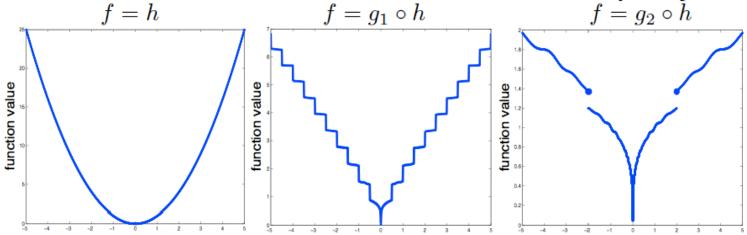
$$w_1 \ge \dots \ge w_{\mu} > 0$$
,  $\sum_{i=1}^{\mu} w_i = 1$ ,  $\frac{1}{\sum_{i=1}^{\mu} w_i^2} =: \mu_w \approx \frac{\lambda}{4}$ 

The best  $\mu$  points are selected from the new solutions (non-elitistic) and weighted intermediate recombination is applied.

[Hansen, p. 34]

## Invariance Against Order-Preserving *f*-Transformations

Invariance: Function-Value Free Property



Three functions belonging to the same equivalence class

A function-value free search algorithm is invariant under the transformation with any order preserving (strictly increasing) g.

#### Invariances make

- observations meaningful as a rigorous notion of generalization
- algorithms predictable and/or "robust"

from [Hansen, p. 37]

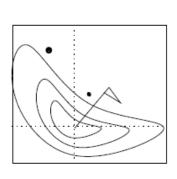
Evolution Strategies (ES)

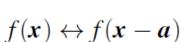
Invariance

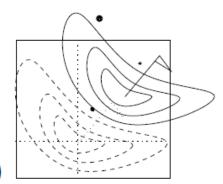
## Basic Invariance in Search Space

translation invariance

is true for most optimization algorithms







## Identical behavior on f and $f_a$

$$f: \mathbf{x} \mapsto f(\mathbf{x}), \qquad \mathbf{x}^{(t=0)} = \mathbf{x}_0$$

$$f: x \mapsto f(x), \quad x^{(t=0)} = x_0$$
  
 $f_a: x \mapsto f(x-a), \quad x^{(t=0)} = x_0 + a$ 

No difference can be observed w.r.t. the argument of *f* 

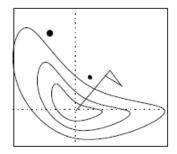
# **Invariance Against Search Space Rotations**

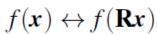
Evolution Strategies (ES)

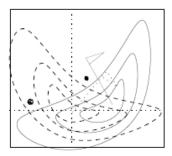
Invariance

## Rotational Invariance in Search Space

• invariance to orthogonal (rigid) transformations  $\mathbf{R}$ , where  $\mathbf{R}\mathbf{R}^{\mathrm{T}} = \mathbf{I}$ e.g. true for simple evolution strategies recombination operators might jeopardize rotational invariance







## Identical behavior on f and $f_{\mathbf{R}}$

$$f: \mathbf{x} \mapsto f(\mathbf{x}), \quad \mathbf{x}^{(t=0)} = \mathbf{x}_0$$
  
 $f_{\mathbf{R}}: \mathbf{x} \mapsto f(\mathbf{R}\mathbf{x}), \quad \mathbf{x}^{(t=0)} = \mathbf{R}^{-1}(\mathbf{x}_0)$ 

$$f_{\mathbf{R}}: \mathbf{x} \mapsto f(\mathbf{R}\mathbf{x}), \mathbf{x}^{(t=0)} = \mathbf{R}^{-1}(\mathbf{x}_0)$$

45

No difference can be observed w.r.t. the argument of f

<sup>&</sup>lt;sup>4</sup>Salomon 1996. "Reevaluating Genetic Algorithm Performance under Coordinate Rotation of Benchmark Functions; A survey of some theoretical and practical aspects of genetic algorithms." BioSystems, 39(3):263-278

Hansen 2000. Invariance, Self-Adaptation and Correlated Mutations in Evolution Strategies. Parallel Problem Solving from Nature PPSN VI

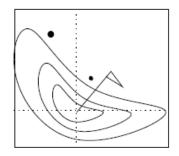
# **Invariance Against Search Space Rotations**

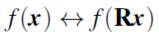
Evolution Strategies (ES)

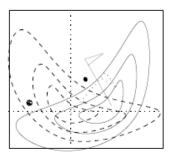
Invariance

## Rotational Invariance in Search Space

ullet invariance to orthogonal (rigid) transformations  ${f R}$ , where  ${f R}{f R}^T={f I}$ e.g. true for simple evolution strategies recombination operators might jeopardize rotational invariance







## Identical behavior on f and $f_{\mathbf{R}}$

$$f: \mathbf{x} \mapsto f(\mathbf{x}), \quad \mathbf{x}^{(t=0)} = \mathbf{x}_0$$

$$f: \mathbf{x} \mapsto f(\mathbf{x}), \quad \mathbf{x}^{(t=0)} = \mathbf{x}_0$$
  
 $f_{\mathbf{R}}: \mathbf{x} \mapsto f(\mathbf{R}\mathbf{x}), \quad \mathbf{x}^{(t=0)} = \mathbf{R}^{-1}(\mathbf{x}_0)$ 

45

No difference can be observed w.r.t. the argument of f

mainly Nelder-Mead and CMA-ES have this property

er Coordinate Rotation of Benchmark Functions; A ioSystems, 39(3):263-278

s in Evolution Strategies. Parallel Problem Solving from

from [Hansen, p. 39]

# **Invariances: Summary**

Evolution Strategies (ES)

Invariance

#### Invariance

The grand aim of all science is to cover the greatest number of empirical facts by logical deduction from the smallest number of hypotheses or axioms.

Albert Einstein

- Empirical performance results
  - from benchmark functions
  - from solved real world problems

are only useful if they do generalize to other problems

Invariance is a strong non-empirical statement about generalization

generalizing (identical) performance from a single function to a whole class of functions

consequently, invariance is important for the evaluation of search algorithms

# Step-Size Adaptation

## Recap CMA-ES: What We Have So Far

Step-Size Control

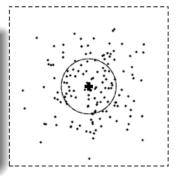
## **Evolution Strategies**

#### Recalling

New search points are sampled normally distributed

$$\mathbf{x}_i \sim \mathbf{m} + \sigma \mathcal{N}_i(\mathbf{0}, \mathbf{C})$$
 for  $i = 1, \dots, \lambda$ 

as perturbations of m, where  $x_i, m \in \mathbb{R}^n$ ,  $\sigma \in \mathbb{R}_+$ ,  $\mathbf{C} \in \mathbb{R}^{n \times n}$ 



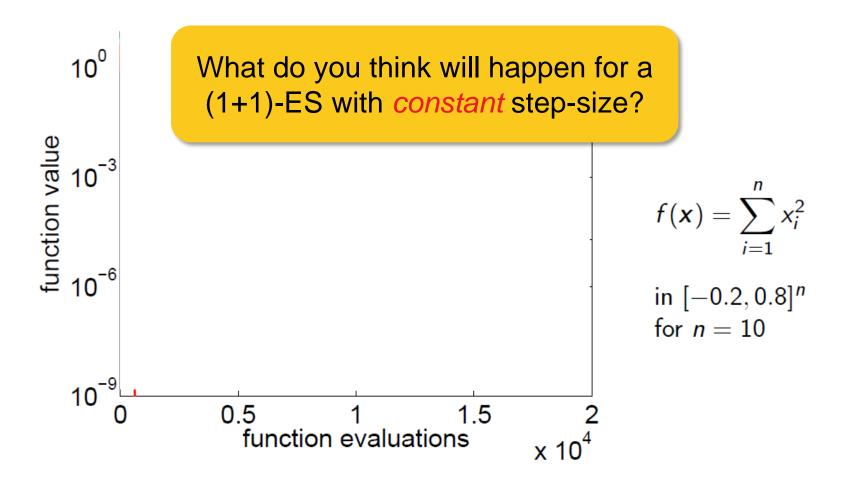
where

- the mean vector  $m \in \mathbb{R}^n$  represents the favorite solution and  $m \leftarrow \sum_{i=1}^{\mu} w_i x_{i:\lambda}$
- the so-called step-size  $\sigma \in \mathbb{R}_+$  controls the step length
- the covariance matrix  $\mathbb{C} \in \mathbb{R}^{n \times n}$  determines the shape of the distribution ellipsoid

The remaining question is how to update  $\sigma$  and  $\mathbb{C}$ .

# Why At All Step-Size Adaptation?

## Why Step-Size Control?

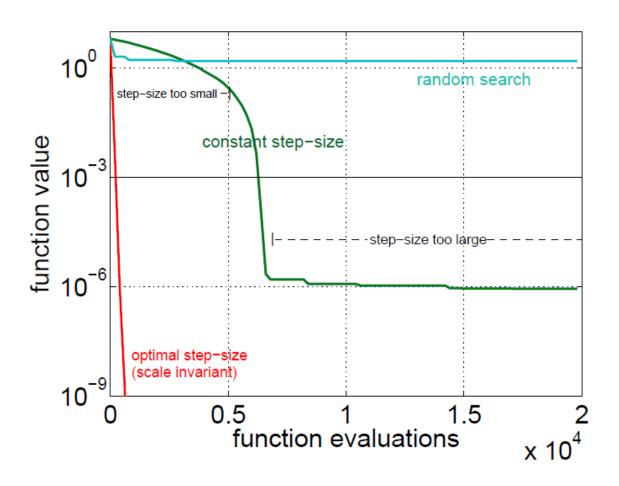


from [Auger, p. 22]



# Why Step-Size Adaptation?

## Why Step-Size Control?



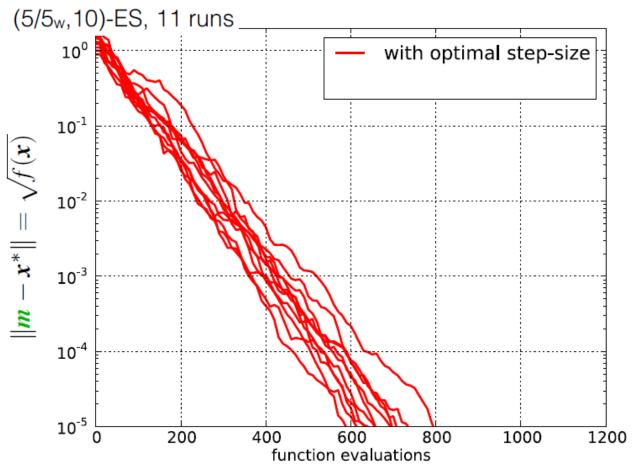
$$f(\mathbf{x}) = \sum_{i=1}^{n} x_i^2$$

in 
$$[-0.2, 0.8]^n$$
 for  $n = 10$ 

from [Auger, p. 22]



## Why Step-Size Control?



$$f(\mathbf{x}) = \sum_{i=1}^{n} x_i^2$$

for 
$$n = 10$$
 and  $x^0 \in [-0.2, 0.8]^n$ 

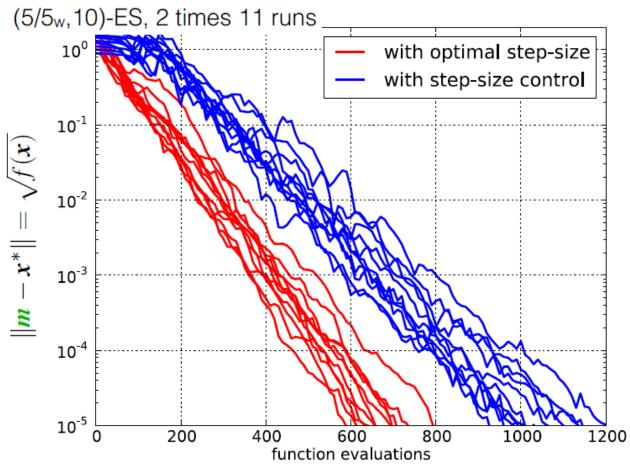
with optimal step-size  $\sigma$ 

# Optimal Step-Size vs. Step-Size Control

Step-Size Control

Why Step-Size Control

## Why Step-Size Control?



$$f(\mathbf{x}) = \sum_{i=1}^{n} x_i^2$$

for 
$$n = 10$$
 and  $x^0 \in [-0.2, 0.8]^n$ 

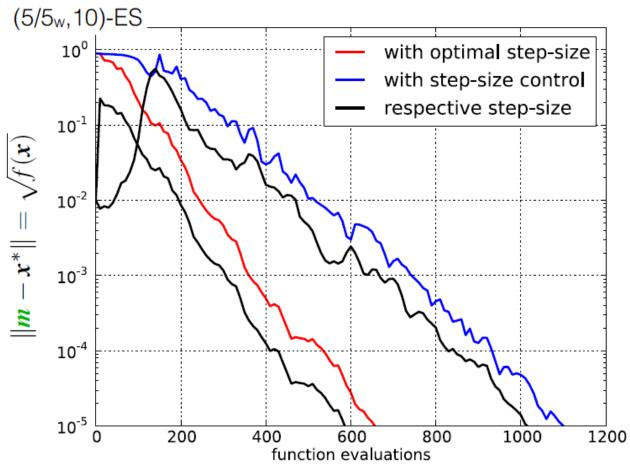
with optimal versus adaptive step-size  $\sigma$  with too small initial  $\sigma$ 

# Optimal Step-Size vs. Step-Size Control

Step-Size Control

Why Step-Size Control

## Why Step-Size Control?



$$f(\mathbf{x}) = \sum_{i=1}^{n} x_i^2$$

for 
$$n = 10$$
 and  $x^0 \in [-0.2, 0.8]^n$ 

comparing number of f-evals to reach  $||m|| = 10^{-5}$ :  $\frac{1100-100}{650} \approx 1.5$ 

36 / 81

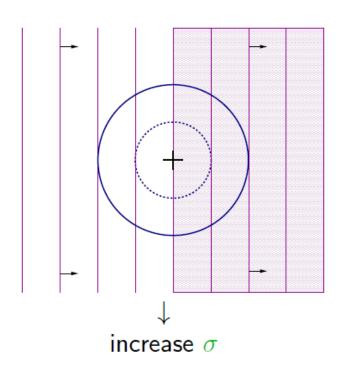
## **Adapting the Step-Size**

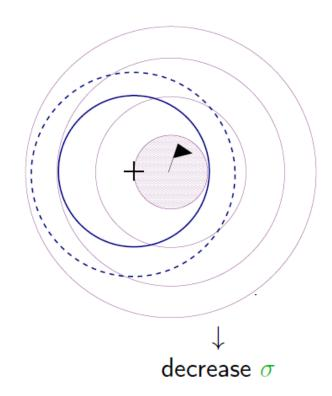
How to actually adapt the step-size during the optimization?

#### Most common:

- 1/5 success rule
- Cumulative Step-Size Adaptation (CSA, as in standard CMA-ES)
- others possible (Two-Point Adaptation, self-adaptive step-size, ...)

#### One-fifth success rule

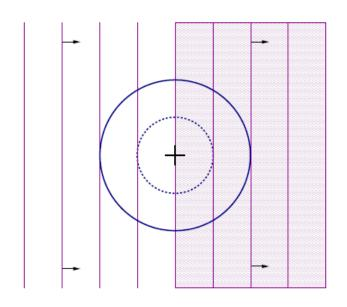




from [Auger, p. 32]



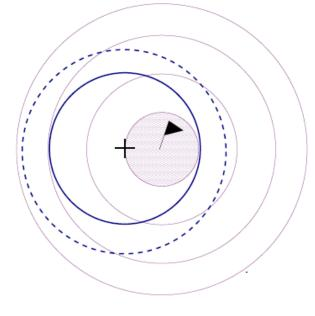
#### One-fifth success rule



Probability of success  $(p_s)$ 

1/2





Probability of success  $(p_s)$ 

"too small"

from [Auger, p. 33]

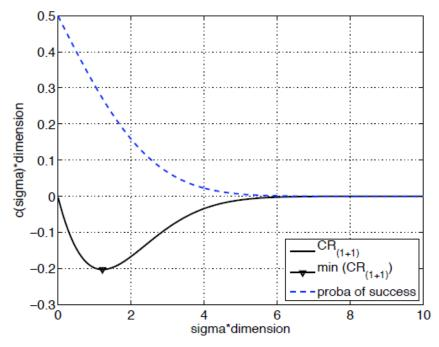
#### One-fifth success rule

$$p_s$$
: # of successful offspring / # offspring (per generation)  $\sigma \leftarrow \sigma \times \exp\left(\frac{1}{3} \times \frac{p_s - p_{\mathrm{target}}}{1 - p_{\mathrm{target}}}\right)$  Increase  $\sigma$  if  $p_s > p_{\mathrm{target}}$  Decrease  $\sigma$  if  $p_s < p_{\mathrm{target}}$  (1+1)-ES  $p_{\mathrm{target}} = 1/5$  IF offspring better parent  $p_s = 1$ ,  $\sigma \leftarrow \sigma \times \exp(1/3)$  ELSE  $p_s = 0$ ,  $\sigma \leftarrow \sigma / \exp(1/3)^{1/4}$ 

from [Auger, p. 34]

Why 1/5?

Asymptotic convergence rate and probability of success of scale-invariant step-size (1+1)-ES



sphere - asymptotic results, i.e.  $n = \infty$  (see slides before)

1/5 trade-off of optimal probability of success on the sphere and corridor from [Auger, p. 35]

# Cumulative Step-Size Adaptation (CSA)

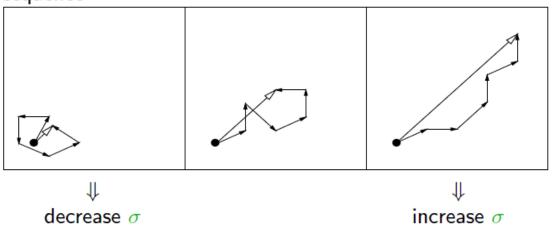
# Path Length Control (CSA)

The Concept of Cumulative Step-Size Adaptation

$$\mathbf{x}_i = \mathbf{m} + \sigma \mathbf{y}_i$$
  
 $\mathbf{m} \leftarrow \mathbf{m} + \sigma \mathbf{y}_w$ 

#### Measure the length of the evolution path

the pathway of the mean vector m in the generation sequence



# Cumulative Step-Size Adaptation (CSA)

## Path Length Control (CSA)

The Equations

Initialize  $m \in \mathbb{R}^n$ ,  $\sigma \in \mathbb{R}_+$ , evolution path  $p_{\sigma} = 0$ , set  $c_{\sigma} \approx 4/n$ ,  $d_{\sigma} \approx 1$ .

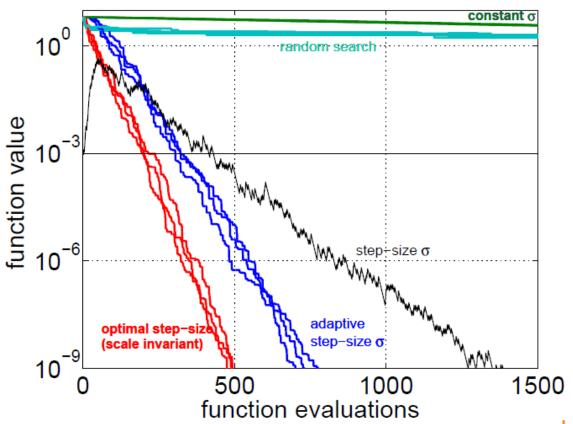
$$m{m} \leftarrow m{m} + \sigma m{y}_{w} \quad \text{where } m{y}_{w} = \sum_{i=1}^{\mu} m{w}_{i} \, m{y}_{i:\lambda} \quad \text{update mean}$$
 $m{p}_{\sigma} \leftarrow (1-c_{\sigma}) \, m{p}_{\sigma} + \sqrt{1-(1-c_{\sigma})^{2}} \, \sqrt{\mu_{w}} \, m{y}_{w}$ 
 $\sigma \leftarrow \sigma \times \exp\left(\frac{c_{\sigma}}{d_{\sigma}} \left(\frac{\|m{p}_{\sigma}\|}{\mathbb{E}\|\mathcal{N}(\mathbf{0},\mathbf{I})\|} - 1\right)\right) \quad \text{update step-size}$ 
 $>1 \iff \|m{p}_{\sigma}\| \text{ is greater than its expectation}$ 

from [Auger, p. 37]

# **Cumulative Step-Size Adaptation (CSA)**

### Step-size adaptation

What is achived



$$f(\mathbf{x}) = \sum_{i=1}^{n} x_i^2$$

in 
$$[-0.2, 0.8]^n$$
  
for  $n = 10$ 

Linear convergence

from [Auger, p. 38]



# Covariance Matrix Adaptation

# Recap CMA-ES: What We Have So Far

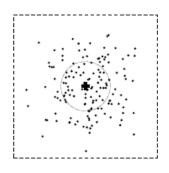
## **Evolution Strategies**

Recalling

New search points are sampled normally distributed

$$\mathbf{x}_i \sim \mathbf{m} + \sigma \, \mathcal{N}_i(\mathbf{0}, \mathbf{C})$$
 for  $i = 1, \dots, \lambda$ 

as perturbations of 
$$m$$
, where  $x_i, m \in \mathbb{R}^n$ ,  $\sigma \in \mathbb{R}_+$ ,  $\mathbf{C} \in \mathbb{R}^{n \times n}$ 



#### where

- the mean vector  $m \in \mathbb{R}^n$  represents the favorite solution
- ▶ the so-called step-size  $\sigma \in \mathbb{R}_+$  controls the step length
- ▶ the covariance matrix  $\mathbf{C} \in \mathbb{R}^{n \times n}$  determines the shape of the distribution ellipsoid

The remaining question is how to update C.

from [Auger, p. 40]

# Covariance Matrix Adaptation Rank-One Update

$$m{m} \leftarrow m{m} + \sigma m{y}_{m{w}}, \quad m{y}_{m{w}} = \sum_{i=1}^{\mu} m{w}_{i} \, m{y}_{i:\lambda}, \quad m{y}_{i} \sim \mathcal{N}_{i}(\mathbf{0}, \mathbf{C})$$

initial distribution, C = I

from [Auger, p. 41]

# Covariance Matrix Adaptation Rank-One Update

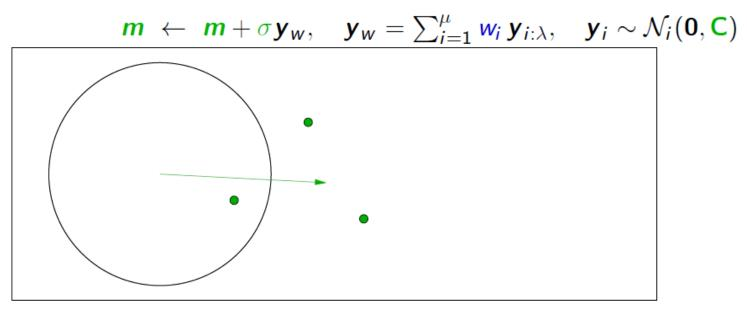
$$m{m} \leftarrow m{m} + \sigma m{y}_{w}, \quad m{y}_{w} = \sum_{i=1}^{\mu} m{w}_{i} \, m{y}_{i:\lambda}, \quad m{y}_{i} \sim \mathcal{N}_{i}(\mathbf{0}, \mathbf{C})$$

initial distribution, C = I

from [Auger, p. 41]

# Covariance Matrix Adaptation

Rank-One Update

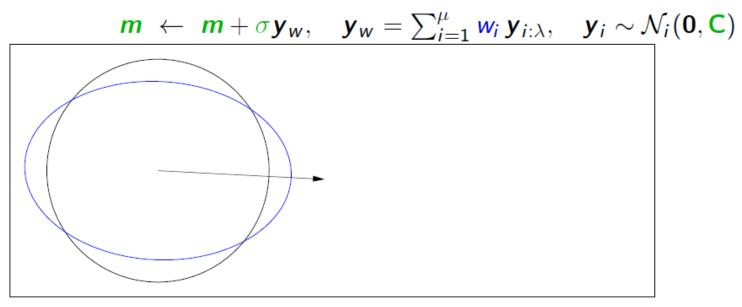


 $y_w$ , movement of the population mean m (disregarding  $\sigma$ )

from [Auger, p. 41]

Introduction to Optimization @ ECP, Dec. 4, 2015

# Covariance Matrix Adaptation Rank-One Update

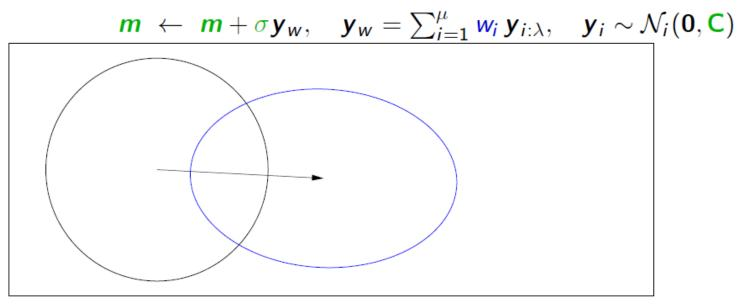


mixture of distribution  $\mathbf{C}$  and step  $\mathbf{y}_w$ ,  $\mathbf{C} \leftarrow 0.8 \times \mathbf{C} + 0.2 \times \mathbf{y}_w \mathbf{y}_w^{\mathrm{T}}$ 

from [Auger, p. 41]

# Covariance Matrix Adaptation

Rank-One Update

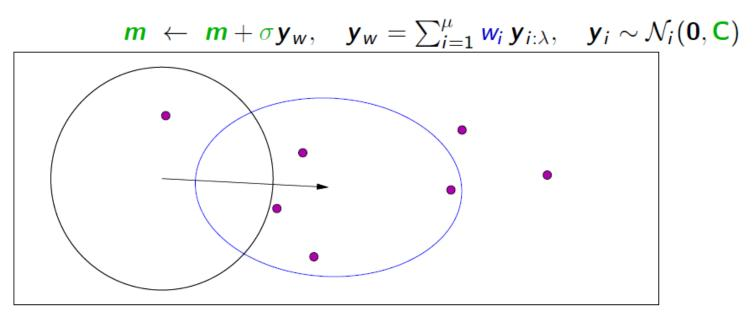


new distribution (disregarding  $\sigma$ )

from [Auger, p. 41]

# Covariance Matrix Adaptation

Rank-One Update



new distribution (disregarding  $\sigma$ )

from [Auger, p. 41]

Introduction to Optimization @ ECP, Dec. 4, 2015

# Covariance Matrix Adaptation Rank-One Update

$$m \leftarrow m + \sigma y_w, \quad y_w = \sum_{i=1}^{\mu} w_i y_{i:\lambda}, \quad y_i \sim \mathcal{N}_i(\mathbf{0}, \mathbf{C})$$

movement of the population mean m

Introduction to Optimization @ ECP, Dec. 4, 2015

# Covariance Matrix Adaptation Rank-One Update

$$m{m} \leftarrow m{m} + \sigma m{y}_{m{w}}, \quad m{y}_{m{w}} = \sum_{i=1}^{\mu} m{w}_{i} \, m{y}_{i:\lambda}, \quad m{y}_{i} \sim \mathcal{N}_{i}(\mathbf{0}, \mathbf{C})$$

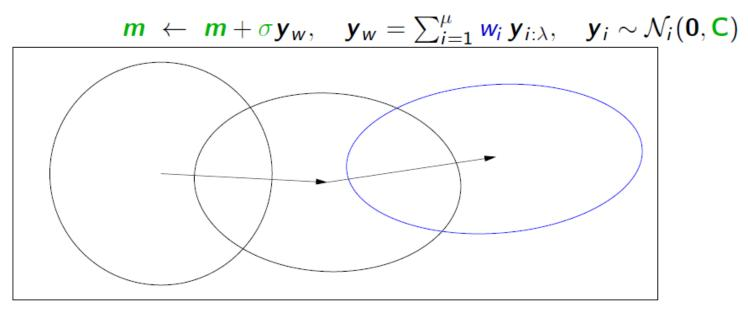
mixture of distribution C and step  $y_w$ ,

$$\mathbf{C} \leftarrow 0.8 \times \mathbf{C} + 0.2 \times \mathbf{y}_w \mathbf{y}_w^{\mathrm{T}}$$

from [Auger, p. 41]

# Covariance Matrix Adaptation

Rank-One Update



new distribution,

$$\mathbf{C} \leftarrow 0.8 \times \mathbf{C} + 0.2 \times \mathbf{y}_{w} \mathbf{y}_{w}^{\mathrm{T}}$$

the ruling principle: the adaptation increases the likelihood of successful steps,  $y_w$ , to appear again

from [Auger, p. 41]

### Covariance Matrix Adaptation

Rank-One Update

Initialize  $m \in \mathbb{R}^n$ , and C = I, set  $\sigma = 1$ , learning rate  $c_{cov} \approx 2/n^2$ . While not terminate

$$egin{array}{lll} oldsymbol{x}_i &=& oldsymbol{m} + \sigma \, oldsymbol{y}_i, & oldsymbol{y}_i &\sim & \mathcal{N}_i(\mathbf{0}, \mathbf{C})\,, \ oldsymbol{m} &\leftarrow & oldsymbol{m} + \sigma \, oldsymbol{y}_w & & ext{where} \, oldsymbol{y}_w &= \sum_{i=1}^{\mu} \, oldsymbol{w}_i \, oldsymbol{y}_{i:\lambda} \ oldsymbol{C} &\leftarrow & (1-c_{
m cov}) oldsymbol{C} + c_{
m cov} \mu_w \, oldsymbol{y}_w oldsymbol{y}_w^{
m T} & ext{where} \, \mu_w &= rac{1}{\sum_{i=1}^{\mu} \, w_i^2} \geq 1 \end{array}$$

Introduction to Optimization @ ECP, Dec. 4, 2015

from [Auger, p. 42]

# Rank-One Update: Summary

Covariance Matrix Adaptation (CMA)

Covariance Matrix Rank-One Update

$$\mathbf{C} \leftarrow (1 - c_{\text{cov}})\mathbf{C} + c_{\text{cov}}\mu_w \mathbf{y}_w \mathbf{y}_w^{\mathrm{T}}$$

#### covariance matrix adaptation

- learns all pairwise dependencies between variables
   off-diagonal entries in the covariance matrix reflect the dependencies
- conducts a principle component analysis (PCA) of steps  $y_w$ , sequentially in time and space

eigenvectors of the covariance matrix C are the principle components / the principle axes of the mutation ellipsoid

learns a new rotated problem representation



learns a new (Mahalanobis) metric

variable metric method

- approximates the inverse Hessian on quadratic functions
  - transformation into the sphere function
- for  $\mu=1$ : conducts a natural gradient ascent on the distribution  ${\cal N}$  entirely independent of the given coordinate system

from [Hansen, p. 71]

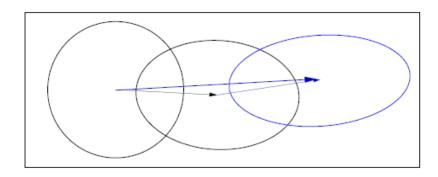
#### **Evolution Path**

#### Cumulation

The Evolution Path

#### **Evolution Path**

Conceptually, the evolution path is the search path the strategy takes over a number of generation steps. It can be expressed as a sum of consecutive steps of the mean m.



An exponentially weighted sum of steps  $y_w$  is used

$$m{p_{\!c}} \propto \sum_{i=0}^{g} \quad \underbrace{(1-c_{\!c})^{g-i}}_{ ext{exponentially}} \quad m{y}_w^{(i)}$$

The recursive construction of the evolution path (cumulation):

$$p_c \leftarrow \underbrace{(1-c_c)}_{\text{decay factor}} p_c + \underbrace{\sqrt{1-(1-c_c)^2}\sqrt{\mu_w}}_{\text{normalization factor}} \underbrace{y_w}_{\text{input}} = \frac{m-m_{\text{old}}}{\sigma}$$

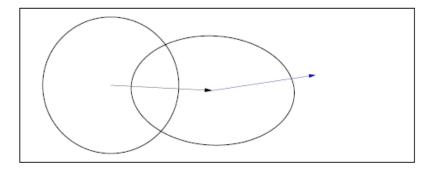
where  $\mu_w = \frac{1}{\sum w_i^2}$ ,  $c_c \ll 1$ . History information is accumulated in the evolution path. from [Auger, p. 44]

# **Utilizing the Evolution Path**

#### Cumulation

Utilizing the Evolution Path

We used  $y_w y_w^{\mathrm{T}}$  for updating **C**. Because  $y_w y_w^{\mathrm{T}} = -y_w (-y_w)^{\mathrm{T}}$  the sign of  $y_w$  is lost.

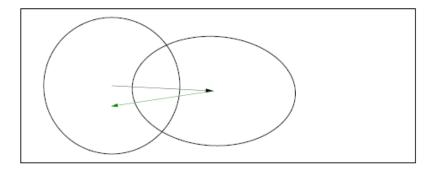


# **Utilizing the Evolution Path**

#### Cumulation

Utilizing the Evolution Path

We used  $y_w y_w^{\mathrm{T}}$  for updating **C**. Because  $y_w y_w^{\mathrm{T}} = -y_w (-y_w)^{\mathrm{T}}$  the sign of  $y_w$  is lost.

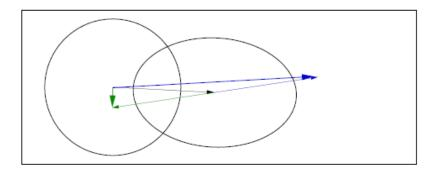


# **Utilizing the Evolution Path**

#### Cumulation

Utilizing the Evolution Path

We used  $y_w y_w^T$  for updating **C**. Because  $y_w y_w^T = -y_w (-y_w)^T$  the sign of  $y_w$  is lost.



The sign information is (re-)introduced by using the evolution path.

$$m{
ho_{\!c}} \leftarrow \underbrace{\left(1-c_{\!c}
ight)}_{ ext{decay factor}} m{
ho_{\!c}} + \underbrace{\sqrt{1-(1-c_{\!c})^2}\sqrt{\mu_w}}_{ ext{normalization factor}} m{y}_w$$
 $m{C} \leftarrow (1-c_{
m cov})m{C} + c_{
m cov}\underbrace{m{
ho_{\!c}}\,m{
ho_{\!c}}^{
m T}}_{ ext{rank-one}}$ 

where 
$$\mu_{\mathbf{w}} = \frac{1}{\sum w_{\mathbf{i}}^2}$$
,  $c_{\mathbf{c}} \ll 1$ .

from [Auger, p. 45]

Introduction to Optimization @ ECP, Dec. 4, 2015

# Rank-μ Update

### Rank- $\mu$ Update

$$\mathbf{x}_{i} = \mathbf{m} + \sigma \mathbf{y}_{i}, \quad \mathbf{y}_{i} \sim \mathcal{N}_{i}(\mathbf{0}, \mathbf{C}), \\
\mathbf{m} \leftarrow \mathbf{m} + \sigma \mathbf{y}_{w} \quad \mathbf{y}_{w} = \sum_{i=1}^{\mu} \mathbf{w}_{i} \mathbf{y}_{i:\lambda}$$

The rank- $\mu$  update extends the update rule for large population sizes  $\lambda$  using  $\mu > 1$  vectors to update C at each generation step.

## Rank-μ Update

### Rank- $\mu$ Update

$$\mathbf{x}_{i} = \mathbf{m} + \sigma \mathbf{y}_{i}, \quad \mathbf{y}_{i} \sim \mathcal{N}_{i}(\mathbf{0}, \mathbf{C}),$$
  
 $\mathbf{m} \leftarrow \mathbf{m} + \sigma \mathbf{y}_{w} \quad \mathbf{y}_{w} = \sum_{i=1}^{\mu} w_{i} \mathbf{y}_{i:\lambda}$ 

Introduction to Optimization @ ECP, Dec. 4, 2015

The rank- $\mu$  update extends the update rule for large population sizes  $\lambda$  using  $\mu>1$  vectors to update C at each generation step. The matrix

$$\mathbf{C}_{\mu} = \sum_{i=1}^{\mu} \mathbf{\textit{w}}_{i} \, \mathbf{\textit{y}}_{i:\lambda} \mathbf{\textit{y}}_{i:\lambda}^{\mathrm{T}}$$

computes a weighted mean of the outer products of the best  $\mu$  steps and has rank min $(\mu, n)$  with probability one.

## Rank-μ Update

### Rank- $\mu$ Update

$$\mathbf{x}_{i} = \mathbf{m} + \sigma \mathbf{y}_{i}, \quad \mathbf{y}_{i} \sim \mathcal{N}_{i}(\mathbf{0}, \mathbf{C}),$$
  
 $\mathbf{m} \leftarrow \mathbf{m} + \sigma \mathbf{y}_{w} \quad \mathbf{y}_{w} = \sum_{i=1}^{\mu} \mathbf{w}_{i} \mathbf{y}_{i:\lambda}$ 

The rank- $\mu$  update extends the update rule for large population sizes  $\lambda$  using  $\mu>1$  vectors to update C at each generation step. The matrix

$$\mathbf{C}_{\mu} = \sum_{i=1}^{\mu} \mathbf{\textit{w}}_{i} \, \mathbf{\textit{y}}_{i:\lambda} \mathbf{\textit{y}}_{i:\lambda}^{\mathrm{T}}$$

computes a weighted mean of the outer products of the best  $\mu$  steps and has rank  $\min(\mu, \mathbf{n})$  with probability one. The rank- $\mu$  update then reads


$$\mathsf{C} \leftarrow (1 - c_{\mathrm{cov}}) \, \mathsf{C} + c_{\mathrm{cov}} \, \mathsf{C}_{\mu}$$

where  $c_{\rm cov} \approx \mu_{\rm w}/n^2$  and  $c_{\rm cov} \leq 1$ .

from [Auger, p. 47]



# Illustration of Rank-μ Update

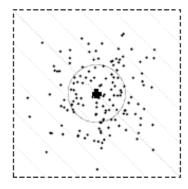


$$x_i = m + \sigma y_i, \quad y_i \sim \mathcal{N}(0, C)$$

sampling of 
$$\lambda=150$$
 solutions where  $\mathbf{C}=\mathbf{I}$  and  $\sigma=1$ 

from [Auger, p. 48]

# Illustration of Rank-μ Update




$$\mathbf{x_i} = \mathbf{m} + \sigma \, \mathbf{y_i}, \quad \mathbf{y_i} \sim \mathcal{N}(\mathbf{0}, \mathbf{C}) \quad \mathbf{C}_{\mu} = \frac{\mathbf{1}}{\mu} \sum \mathbf{y_{i:\lambda}} \mathbf{y_{i:\lambda}^T} \\ \mathbf{C} \leftarrow (\mathbf{1} - \mathbf{1}) \times \mathbf{C} + \mathbf{1} \times \mathbf{C}_{\mu}$$

sampling of 
$$\lambda=150$$
 solutions where  $\mathbf{C}=\mathbf{I}$  and  $\sigma=1$ 


calculating C where 
$$\mu=50,\ \textit{w}_1=\cdots=$$
  $\textit{w}_{\mu}=\frac{1}{\mu},\ \text{and}$   $\textit{c}_{\text{cov}}=1$ 

from [Auger, p. 48]

# Illustration of Rank-μ Update



$$x_i = m + \sigma y_i, \quad y_i \sim \mathcal{N}(\mathbf{0}, \mathbf{C}) \quad \mathbf{C}_{\mu} = \frac{\mathbf{1}}{\mu} \sum y_{i:\lambda} y_{i:\lambda}^{\mathrm{T}} \mathbf{C} \leftarrow (1-1) \times \mathbf{C} + 1 \times \mathbf{C}_{\mu}$$



$$\begin{array}{ccc} \mathbf{C}_{\mu} & = & \frac{\mathbf{1}}{\mu} \sum \mathbf{y}_{\boldsymbol{i}:\lambda} \mathbf{y}_{\boldsymbol{i}:\lambda}^{\mathrm{T}} \\ \mathbf{C} & \leftarrow & (\mathbf{1} - \mathbf{1}) \times \mathbf{C} + \mathbf{1} \times \mathbf{C}_{\mu} \end{array}$$

$$m + \frac{1}{m} \sum y_i$$

$$m_{\mathsf{new}} \leftarrow m + \frac{1}{\mu} \sum y_{i:\lambda}$$

sampling of  $\lambda = 150$  solutions where C = I and  $\sigma = 1$ 

calculating C where 
$$\mu=50,\ \textit{w}_1=\cdots=\ \textit{w}_{\mu}=\frac{1}{\mu},\ \text{and}\ \textit{c}_{\text{cov}}=1$$

new distribution

from [Auger, p. 48]

# Rank-µ Update: Summary

#### The rank- $\mu$ update

- increases the possible learning rate for large populations "large" when  $\lambda \geq 3n + 10$
- is the primary mechanism whenever a large population size is used
- can be easily combined with rank-one update

Evolution Strategies (ES)

A Search Template

#### The CMA-ES

Input:  $m \in \mathbb{R}^n$ ,  $\sigma \in \mathbb{R}_+$ ,  $\lambda$ Initialize:  $\mathbf{C} = \mathbf{I}$ , and  $p_{\mathbf{c}} = \mathbf{0}$ , Set:  $c_{\mathbf{c}} \approx 4/n$ ,  $c_{\sigma} \approx 4/n$ ,  $c_1 \approx$ and  $w_{i=1...\lambda}$  such that  $\mu_w =$ 

#### **Promised:**

Understand the main principles of this state-of-the-art algorithm.

 $\frac{\iota_w}{n}$ 

#### While not terminate

$$\begin{aligned} & \boldsymbol{x}_i = \boldsymbol{m} + \sigma \, \boldsymbol{y}_i, \quad \boldsymbol{y}_i \ \sim \ \mathcal{N}_i(\mathbf{0},\mathbf{C}) \,, \quad \text{for } i = 1,\ldots,\lambda \\ & \boldsymbol{m} \leftarrow \sum_{i=1}^{\mu} w_i \, \boldsymbol{x}_{i:\lambda} = \boldsymbol{m} + \sigma \, \boldsymbol{y}_w \quad \text{where } \boldsymbol{y}_w = \sum_{i=1}^{\mu} w_i \, \boldsymbol{y}_{i:\lambda} \\ & \boldsymbol{p}_c \leftarrow (1-c_c) \, \boldsymbol{p}_c + 1\!\!1_{\{\parallel p_\sigma \parallel < 1.5\sqrt{n}\}} \sqrt{1-(1-c_c)^2} \sqrt{\mu_w} \, \boldsymbol{y}_w \quad \text{cumulation for } \mathbf{C} \\ & \boldsymbol{p}_\sigma \leftarrow (1-c_\sigma) \, \boldsymbol{p}_\sigma + \sqrt{1-(1-c_\sigma)^2} \sqrt{\mu_w} \, \mathbf{C}^{-\frac{1}{2}} \boldsymbol{y}_w \quad \text{cumulation for } \sigma \\ & \mathbf{C} \leftarrow (1-c_1-c_\mu) \, \mathbf{C} + c_1 \, \boldsymbol{p}_c \, \boldsymbol{p}_c^{\, \mathrm{T}} + c_\mu \sum_{i=1}^{\mu} w_i \, \boldsymbol{y}_{i:\lambda} \boldsymbol{y}_{i:\lambda}^{\, \mathrm{T}} \\ & \boldsymbol{\sigma} \leftarrow \boldsymbol{\sigma} \times \exp\left(\frac{c_\sigma}{d_\sigma} \left(\frac{\parallel p_\sigma \parallel}{\mathbf{E} \parallel \mathcal{N}(\mathbf{0},\mathbf{I}) \parallel} - 1\right)\right) \quad \text{update of } \sigma \end{aligned}$$

Not covered on this slide: termination, restarts, useful output, boundaries and encoding



#### The CMA-ES

Input:  $m \in \mathbb{R}^n$ ,  $\sigma \in \mathbb{R}_+$ ,  $\lambda$ 

Initialize: C = I, and  $p_c = 0$ ,  $p_{\sigma} = 0$ ,

Set:  $c_c \approx 4/n$ ,  $c_\sigma \approx 4/n$ ,  $c_1 \approx 2/n^2$ ,  $c_\mu \approx \mu_w/n^2$ ,  $c_1 + c_\mu \le 1$ ,  $d_\sigma \approx 1 + \sqrt{\frac{\mu_w}{n}}$ ,

and  $w_{i=1...\lambda}$  such that  $\mu_w = \frac{1}{\sum_{i=1}^{\mu} w_i^2} \approx 0.3 \lambda$ 

#### While not terminate

$$\begin{aligned} & \boldsymbol{x}_i = \boldsymbol{m} + \sigma \, \boldsymbol{y}_i, \quad \boldsymbol{y}_i \ \sim \ \mathcal{N}_i(\mathbf{0},\mathbf{C}) \,, \quad \text{for } i = 1, \dots, \lambda \\ & \boldsymbol{m} \leftarrow \sum_{i=1}^{\mu} w_i \, \boldsymbol{x}_{i:\lambda} = \boldsymbol{m} + \sigma \, \boldsymbol{y}_w \quad \text{where } \boldsymbol{y}_w = \sum_{i=1}^{\mu} w_i \, \boldsymbol{y}_{i:\lambda} \\ & \boldsymbol{p}_{\mathbf{c}} \leftarrow (1 - c_{\mathbf{c}}) \, \boldsymbol{p}_{\mathbf{c}} + 1\!\!\!\! \mathbf{1}_{\{\parallel p_{\sigma} \parallel < 1.5\sqrt{n}\}} \sqrt{1 - (1 - c_{\mathbf{c}})^2} \sqrt{\mu_w} \, \boldsymbol{y}_w \end{aligned} \quad \text{update mean} \\ & \boldsymbol{p}_{\boldsymbol{c}} \leftarrow (1 - c_{\mathbf{c}}) \, \boldsymbol{p}_{\boldsymbol{c}} + 1\!\!\!\! \mathbf{1}_{\{\parallel p_{\sigma} \parallel < 1.5\sqrt{n}\}} \sqrt{1 - (1 - c_{\mathbf{c}})^2} \sqrt{\mu_w} \, \boldsymbol{y}_w \end{aligned} \quad \text{cumulation for } \boldsymbol{C} \\ & \boldsymbol{p}_{\boldsymbol{\sigma}} \leftarrow (1 - c_{\boldsymbol{\sigma}}) \, \boldsymbol{p}_{\boldsymbol{\sigma}} + \sqrt{1 - (1 - c_{\boldsymbol{\sigma}})^2} \sqrt{\mu_w} \, \boldsymbol{C}^{-\frac{1}{2}} \boldsymbol{y}_w \end{aligned} \quad \text{cumulation for } \boldsymbol{\sigma} \\ & \boldsymbol{C} \leftarrow (1 - c_1 - c_{\boldsymbol{\mu}}) \, \boldsymbol{C} + c_1 \, \boldsymbol{p}_{\mathbf{c}} \boldsymbol{p}_{\mathbf{c}}^{\mathrm{T}} + c_{\boldsymbol{\mu}} \sum_{i=1}^{\mu} w_i \, \boldsymbol{y}_{i:\lambda} \boldsymbol{y}_{i:\lambda}^{\mathrm{T}} \end{aligned} \quad \text{update } \boldsymbol{C} \\ & \boldsymbol{\sigma} \leftarrow \boldsymbol{\sigma} \times \exp\left(\frac{c_{\boldsymbol{\sigma}}}{d_{\boldsymbol{\sigma}}} \left(\frac{\parallel p_{\boldsymbol{\sigma}} \parallel}{\mathbf{E} \parallel \mathcal{N}(\mathbf{0},\mathbf{I}) \parallel} - 1\right)\right) \end{aligned} \quad \text{update of } \boldsymbol{\sigma} \end{aligned}$$

Not covered on this slide: termination, restarts, useful output, boundaries and encoding

#### **CMA-ES: Almost Parameterless**

**CMA-ES Summary** 

Strategy Internal Parameters

## Strategy Internal Parameters

- related to selection and recombination
  - $\triangleright$   $\lambda$ , offspring number, new solutions sampled, population size
  - $\blacktriangleright$   $\mu$ , parent number, solutions involved in updates of m,  $\mathbb{C}$ , and  $\sigma$
  - $w_{i=1,...,\mu}$ , recombination weights
- related to C-update
  - $ightharpoonup c_c$ , decay rate for the evolution path
  - ightharpoonup  $c_1$ , learning rate for rank-one update of C
  - $ightharpoonup c_{\mu}$ , learning rate for rank- $\mu$  update of C
- related to  $\sigma$ -update
  - $ightharpoonup c_{\sigma}$ , decay rate of the evolution path
  - $ightharpoonup d_{\sigma}$ , damping for  $\sigma$ -change

Parameters were identified in carefully chosen experimental set ups. Parameters do not in the first place depend on the objective function and are not meant to be in the users choice. Only(?) the population size  $\lambda$  (and the initial  $\sigma$ ) might be reasonably varied in a wide range, depending on the objective function

Useful: restarts with increasing population size (IPOP)

# **Experimental Considerations**

# **Experimentum Crucis with CMA-ES**

**CMA-ES Summary** 

The Experimentum Crucis

# Experimentum Crucis (0)

What did we want to achieve?

reduce any convex-quadratic function

$$f(x) = x^{\mathrm{T}} H x$$

to the sphere model

e.g. 
$$f(x) = \sum_{i=1}^{n} 10^{6 \frac{i-1}{n-1}} x_i^2$$

$$f(\mathbf{x}) = \mathbf{x}^{\mathrm{T}} \mathbf{x}$$

without use of derivatives

lines of equal density align with lines of equal fitness

$$\mathbf{C} \propto \mathbf{H}^{-1}$$

in a stochastic sense

from [Hansen, p. 91]

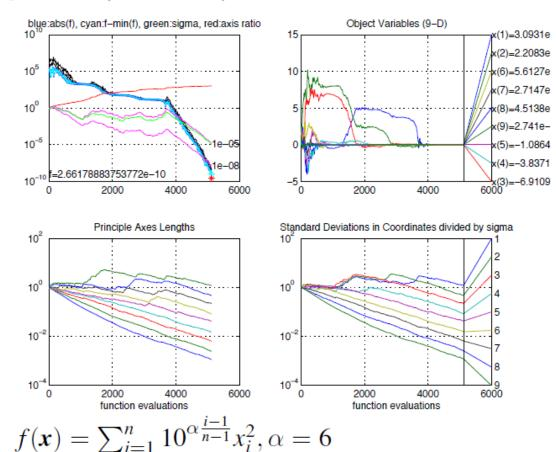
# **Experimentum Crucis with CMA-ES**

**CMA-ES Summary** 

The Experimentum Crucis

# Experimentum Crucis (1)

f convex quadratic, separable



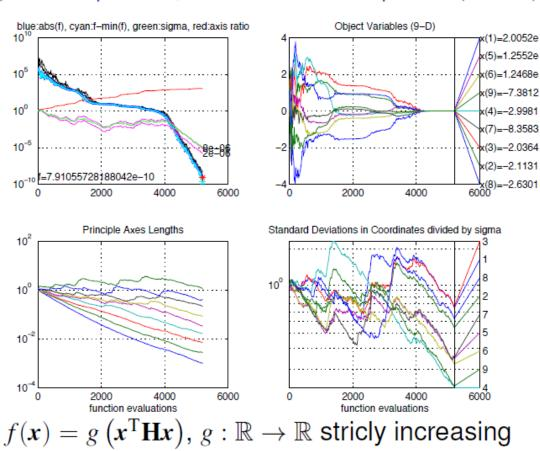
# **Experimentum Crucis with CMA-ES**

**CMA-ES Summary** 

The Experimentum Crucis

# Experimentum Crucis (2)

f convex quadratic, as before but non-separable (rotated)



 $\mathbf{C} \propto \mathbf{H}^{-1}$  for all  $g, \mathbf{H}$ 

from [Hansen, p. 93]

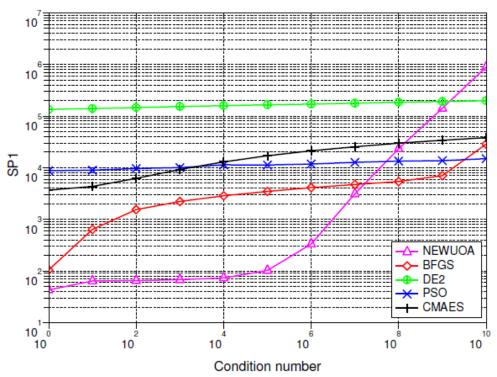
#### Influence of Condition Number + Invariance

Comparing Experiments

## Comparison to BFGS, NEWUOA, PSO and DE

f convex quadratic, separable with varying condition number  $\alpha$ 

Ellipsoid dimension 20, 21 trials, tolerance 1e-09, eval max 1e+07



BFGS (Broyden et al 1970)
NEWUAO (Powell 2004)
DE (Storn & Price 1996)
PSO (Kennedy & Eberhart 1995)
CMA-ES (Hansen & Ostermeier 2001)

$$f(\mathbf{x}) = g(\mathbf{x}^{\mathrm{T}}\mathbf{H}\mathbf{x})$$
 with

H diagonalg identity (for BFGS and NEWUOA)

g any order-preserving = strictly increasing function (for all other)

SP1 = average number of objective function evaluations<sup>14</sup> to reach the target function value of  $g^{-1}(10^{-9})$ 

Auger et.al. (2009): Experimental comparisons of derivative free optimization algorithms, SEA 🔻 🖹 🔻 🚊 💉 🔍 🗬

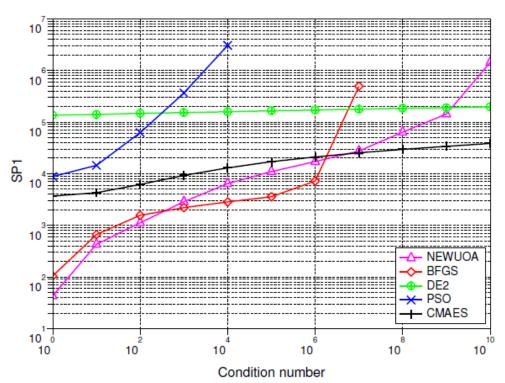
#### Influence of Condition Number + Invariance

Comparing Experiments

# Comparison to BFGS, NEWUOA, PSO and DE

f convex quadratic, non-separable (rotated) with varying condition number  $\alpha$ 

Rotated Ellipsoid dimension 20, 21 trials, tolerance 1e-09, eval max 1e+07



BFGS (Broyden et al 1970)
NEWUAO (Powell 2004)
DE (Storn & Price 1996)
PSO (Kennedy & Eberhart 1995)
CMA-ES (Hansen & Ostermeier 2001)

$$f(x) = g(x^{\mathrm{T}}\mathbf{H}x)$$
 with  $\mathbf{H}$  full

g identity (for BFGS and NEWUOA)

g any order-preserving = strictly increasing function (for all other)

SP1 = average number of objective function evaluations<sup>15</sup> to reach the target function value of  $g^{-1}(10^{-9})$ 

Auger et.al. (2009): Experimental comparisons of derivative free optimization algorithms, SEA 🔻 🖹 🔻 🚊 💉 🔍 🗬

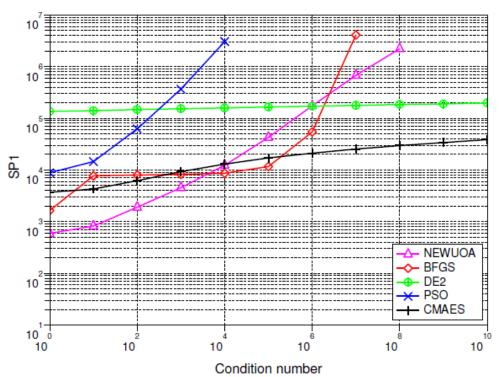
#### Influence of Condition Number + Invariance

**Comparing Experiments** 

# Comparison to BFGS, NEWUOA, PSO and DE

f non-convex, non-separable (rotated) with varying condition number  $\alpha$ 

Sqrt of sqrt of rotated ellipsoid dimension 20, 21 trials, tolerance 1e-09, eval max 1e+07



BFGS (Broyden et al 1970) NEWUAO (Powell 2004) DE (Storn & Price 1996) PSO (Kennedy & Eberhart 1995) CMA-ES (Hansen & Ostermeier 2001)

$$f(x) = g(x^{T}Hx)$$
 with  $H$  full  $g: x \mapsto x^{1/4}$  (for BFGS and NEWUOA)

g any order-preserving = strictly increasing function (for all other)

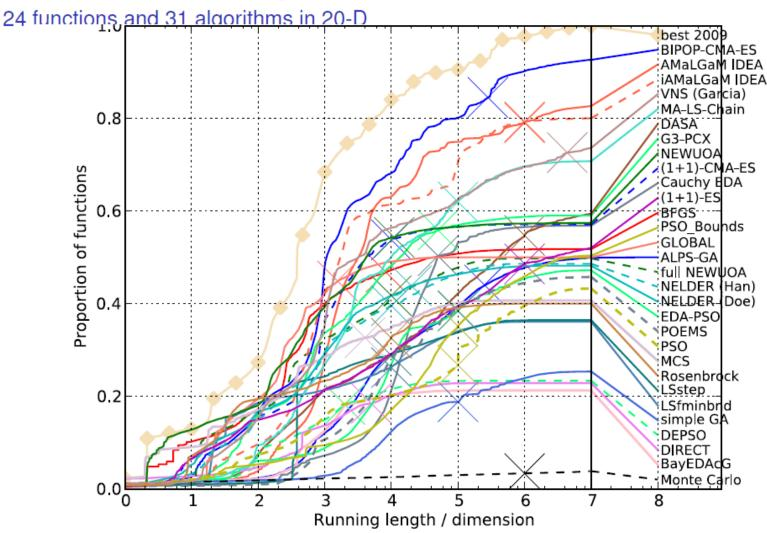
SP1 = average number of objective function evaluations<sup>16</sup> to reach the target function value of  $g^{-1}(10^{-9})$ 

<sup>&</sup>lt;sup>16</sup>Auger et.al. (2009): Experimental comparisons of derivative free optimization algorithms, SEA < = > 999

## Performance on BBOB Testbed: Data Profile

Comparing Experiments

# Comparison during BBOB at GECCO 2009



73 / 81

) Q (~

# **Summary CMA-ES I**

**Summary and Final Remarks** 

# Main Characteristics of (CMA) Evolution Strategies

- Multivariate normal distribution to generate new search points follows the maximum entropy principle
- 2 Rank-based selection implies invariance, same performance on g(f(x)) for any increasing g more invariance properties are featured
- Step-size control facilitates fast (log-linear) convergence and possibly linear scaling with the dimension in CMA-ES based on an evolution path (a non-local trajectory)
- Ovariance matrix adaptation (CMA) increases the likelihood of previously successful steps and can improve performance by orders of magnitude

the update follows the natural gradient  $\mathbb{C} \propto H^{-1} \iff$  adapts a variable metric  $\iff$  new (rotated) problem representation  $\implies f: x \mapsto g(x^T H x)$  reduces to  $x \mapsto x^T x$ 

◆ロ > ◆母 > ◆豆 > ◆豆 > ・豆 ・ 夕 < で</p>

# **Summary CMA-ES II**

#### **Summary and Final Remarks**

#### Limitations

of CMA Evolution Strategies

- internal CPU-time:  $10^{-8}n^2$  seconds per function evaluation on a 2GHz PC, tweaks are available 1000 000 f-evaluations in 100-D take 100 seconds internal CPU-time
- better methods are presumably available in case of
  - partly separable problems
  - specific problems, for example with cheap gradients specific methods
  - ▶ small dimension  $(n \ll 10)$

for example Nelder-Mead

 small running times (number of f-evaluations < 100n) model-based methods



#### **Conclusions**

I hope it became clear...

...that CMA-ES samples according to multivariate normal distributions

...how CMA-ES updates its mean, stepsize, and covariance matrix

...and what are the invariance properties of CMA-ES

# **Course Overview**

Date		Topic
Mon, 21.9.2015		Introduction
Mon, 28.9.2015	D	Basic Flavors of Complexity Theory
Mon, 5.10.2015	D	Greedy algorithms
Mon, 12.10.2015	D	Branch and bound (switched w/ dynamic programming)
Mon, 2.11.2015	D	Dynamic programming [salle Proto]
Fri, 6.11.2015	D	Approximation algorithms and heuristics
Mon, 9.11.2015	С	Introduction to Continuous Optimization I
Fri, 13.11.2015	С	Introduction to Continuous Optimization II
Fri, 20.11.2015	С	Gradient-based Algorithms [+ finishing the intro]
Fri, 27.11.2015	С	End of Gradient-based Algorithms + Linear Programming Stochastic Optimization and Derivative Free Optimization I
Fri, 4.12.2015	С	Stochastic Optimization and Derivative Free Optimization II
Tue, 15.12.2015		Exam (in salle Proto)

### **Outlook**

Exam on Tuesday, December 15, 2015 in Salle "Proto"

Reminder: potential Master's thesis subjects

Good luck!